

# THE RISE OF THE LEPTONS

PULSAR EMISSION DOMINATES THE TEV GAMMA-RAY SKY

Imperial College London Brown-Bag Talk



THE OHIO STATE UNIVERSITY

CENTER FOR COSMOLOGY AND ASTROPARTICLE PHYSICS



# THE RISE OF THE LEPTONS

**PULSAR EMISSION DOMINATES THE TEV GAMMA-RAY SKY** 

WITH: KATIE AUCHETTL, BEN BUCKMAN, JOSEPH BRAMANTE, ILIAS CHOLIS, KE FANG, DAN HOOPER, SHIRLEY LI




# Start with a source of relativistic cosmic-rays

- Supernova Explosions
- Supernova Remnants
- Pulsars
- Shocks/Mergers

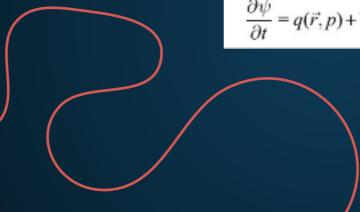


### Start with a source of relativistic cosmic-rays

cosmic rays propagate



$$\frac{\partial \psi}{\partial t} = q(\vec{r}, p) + \vec{\nabla} \cdot (D_{xx} \vec{\nabla} \psi - \vec{V} \psi) + \frac{\partial}{\partial p} p^2 D_{pp} \frac{\partial}{\partial p} \frac{1}{p^2} \psi - \frac{\partial}{\partial p} \left[ \dot{p} \psi - \frac{p}{3} (\vec{\nabla} \cdot \vec{V}) \psi \right] - \frac{1}{\tau_f} \psi - \frac{1}{\tau_r} \psi$$




Solved Numerically: e.g. Galprop

- If they propagate to Earth, can be detected:
  - MS-02/PAMELA
  - CREAM/HEAT/CAPRICE



# Start with a source of relativistic cosmic-rays

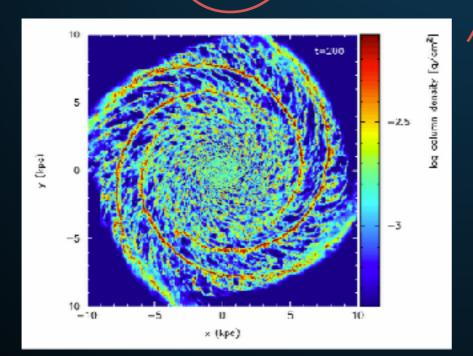
cosmic rays propagate



$$\frac{\partial \psi}{\partial t} = q(\vec{r}, p) + \vec{\nabla} \cdot (D_{xx} \vec{\nabla} \psi - \vec{V} \psi) + \frac{\partial}{\partial p} p^2 D_{pp} \frac{\partial}{\partial p} \frac{1}{p^2} \psi - \frac{\partial}{\partial p} \left[ \dot{p} \psi - \frac{p}{3} (\vec{\nabla} \cdot \vec{V}) \psi \right] - \frac{1}{\tau_f} \psi - \frac{1}{\tau_r} \psi$$

Solved Numerically: e.g. Galprop

Gas/ISRF




Alternatively can collide with Galactic gas or the interstellar radiation field.



# Start with a source of relativistic cosmic-rays

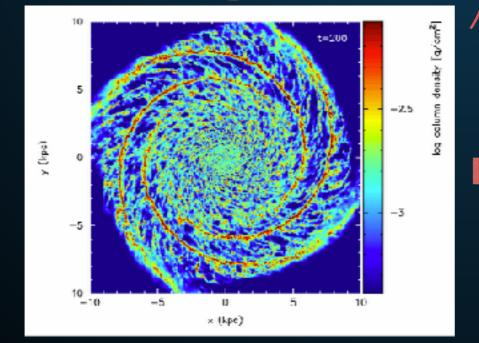
cosmic rays propagate

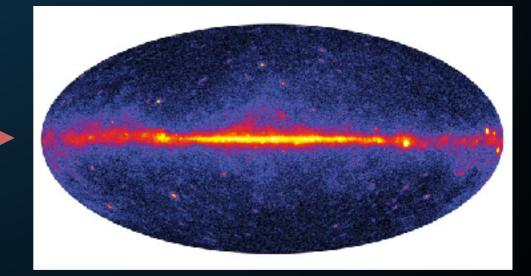


$$\frac{\partial \psi}{\partial t} = q(\vec{r}, p) + \vec{\nabla} \cdot (D_{xx} \vec{\nabla} \psi - \vec{V} \psi) + \frac{\partial}{\partial p} p^2 D_{pp} \frac{\partial}{\partial p} \frac{1}{p^2} \psi - \frac{\partial}{\partial p} \left[ \dot{p} \psi - \frac{p}{3} (\vec{\nabla} \cdot \vec{V}) \psi \right] - \frac{1}{\tau_f} \psi - \frac{1}{\tau_r} \psi$$

Solved Numerically: e.g. Galprop

Gas/ISRF

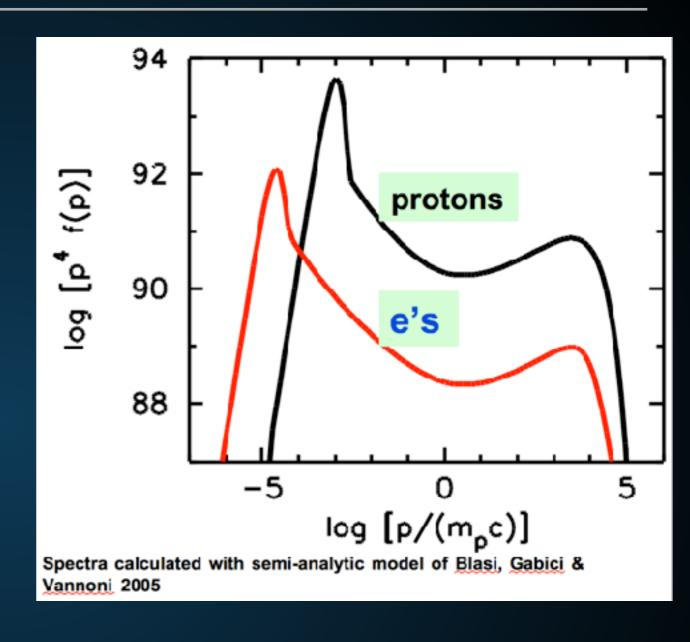




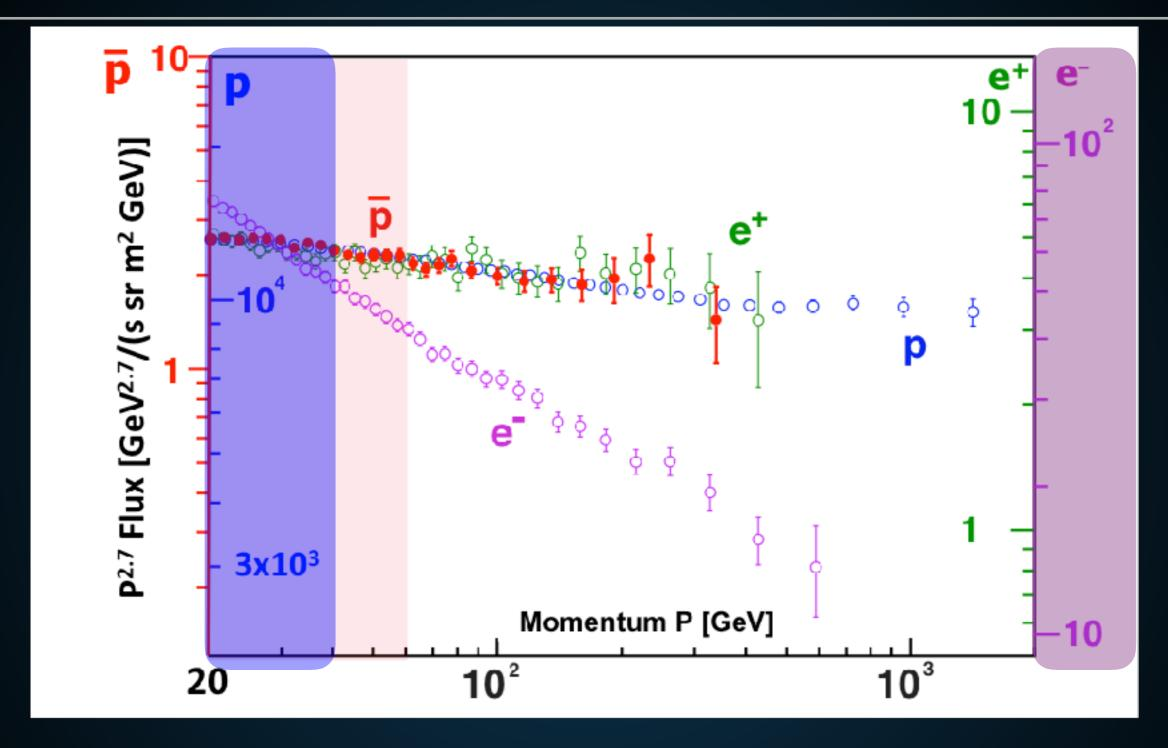
#### TWO DIFFERENT SOURCES OF INFORMATION

- This provides us two ways to learn about cosmic rays:
  - Investigating the cosmic-rays that directly hit satellites on Earth
    - Can directly detect cosmic-ray species
    - Only a local measurement
    - Solar Modulation
  - Investigating the gamma-ray signal from cosmic-ray interactions
    - Can understand propagation near sources
    - Don't directly know the cosmic-ray species, or even if the gamma-ray is galactic
    - Line of sight

- Supernova remnants provide the only source energetic enough to explain the full energy spectrum of cosmicray protons up to PeV energies.
- First order Fermi acceleration naturally predicts protons dominate supernova energetics.

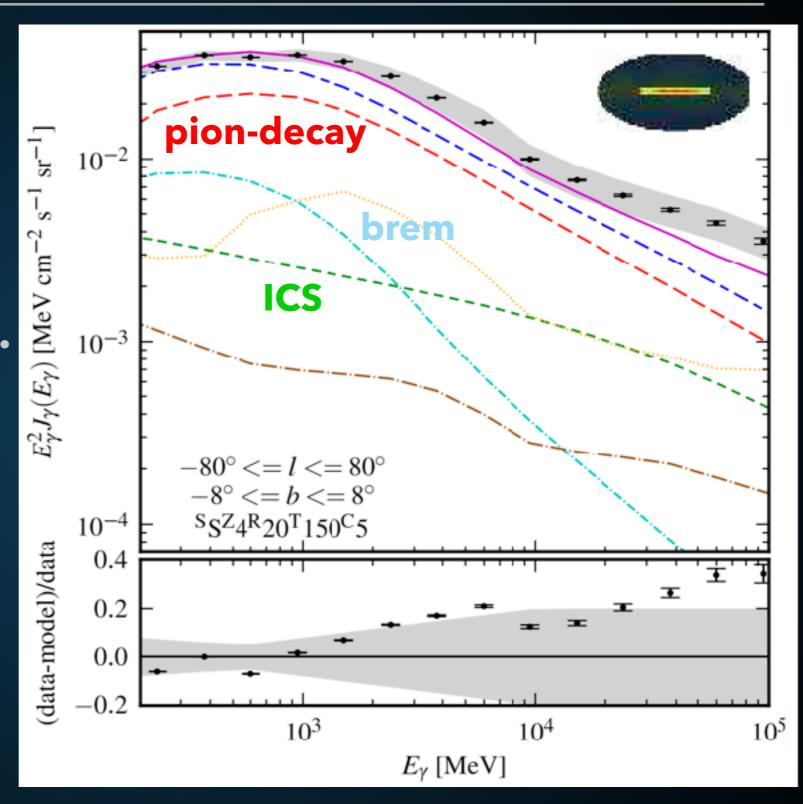


Observationally confirmed by X-Ray observations of SNR synchrotron and gamma-ray measurements of hadronic interactions.



Protons are approximately 2-3 orders of magnitude more prevalent near the solar position. Models of GeV galactic diffuse emission indicate that hadronic emission mechanisms are highlight dominant.

Models indicate a slightly larger leptonic fraction at high energies.



#### **A NEW PICTURE**

In this talk, I will instead argue that electrons and positrons dominate the Milky Way's energetics at TeV energies:

 1.) Pulsars are responsible for the rising positron fraction observed by PAMELA/AMS-02


 2.) Pulsars produce the majority of the bright TeV sources observed by CTA/HAWC/HESS etc.

 3.) Pulsars produce the majority of the TeV gamma-ray emission observed from the Milky Way



Pulsars as high-energy particle accelerators

#### PULSARS AS ASTROPHYSICAL ACCELERATORS



Rotational Kinetic Energy of the neutron star is the <u>ultimate power source</u> of all emission in this problem.

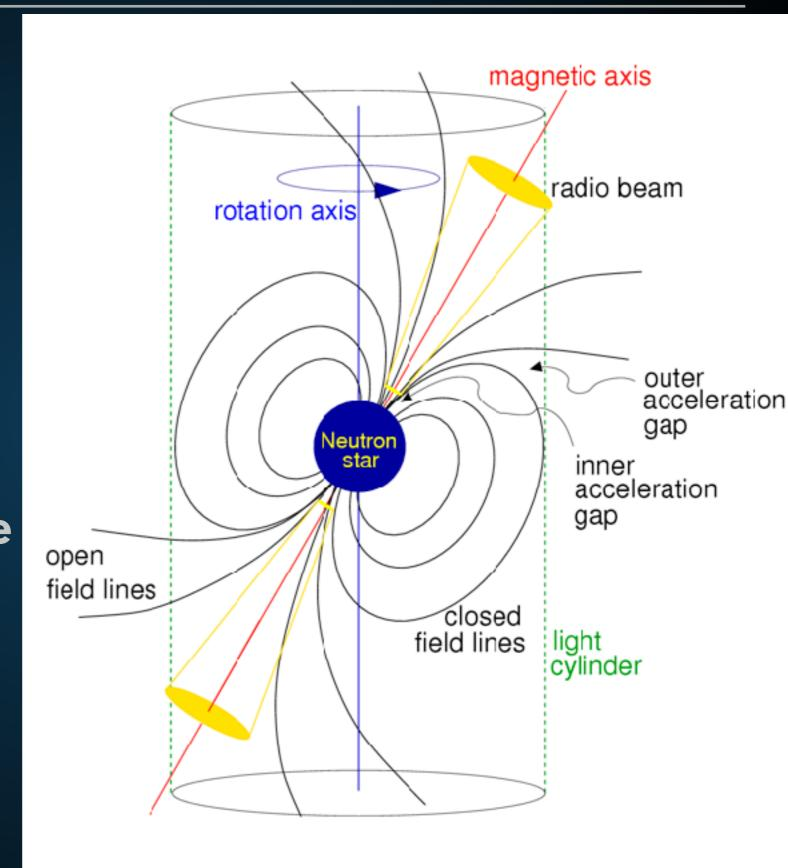
#### PULSARS AS ASTROPHYSICAL ACCELERATORS

radio beam

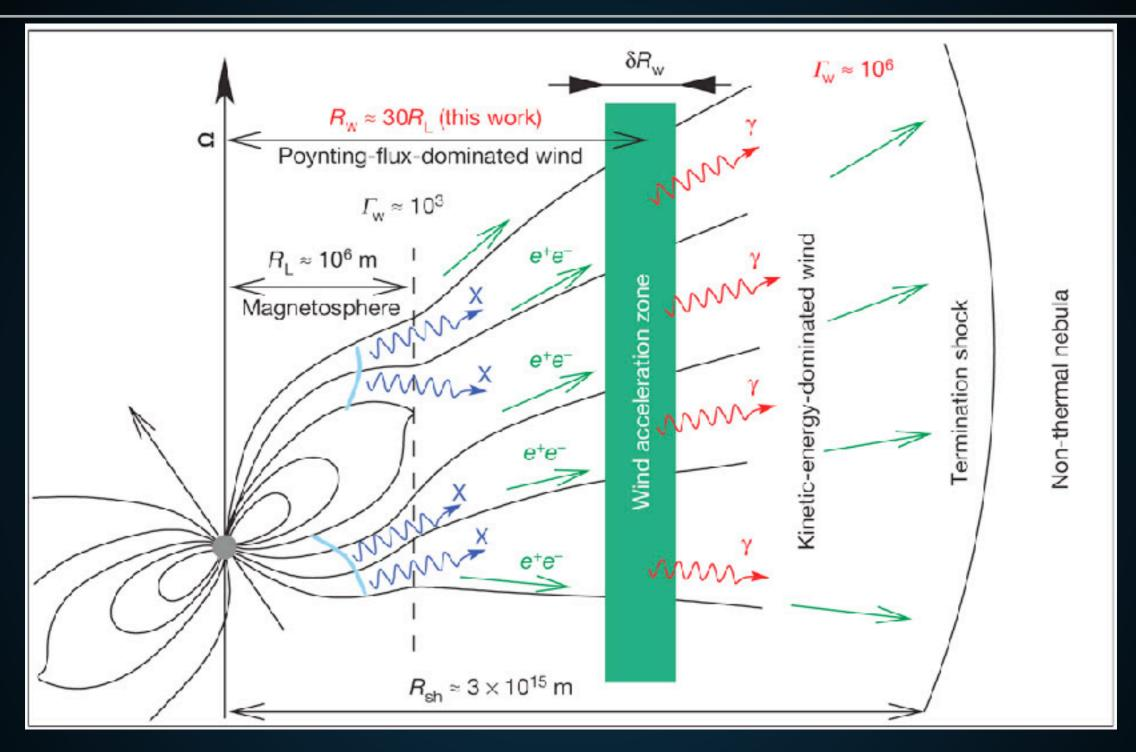
gamma-ray beam

e<sup>+</sup>e<sup>-</sup> acceleration in pulsar magnetosphere

e<sup>+</sup>e<sup>-</sup> acceleration at termination shock

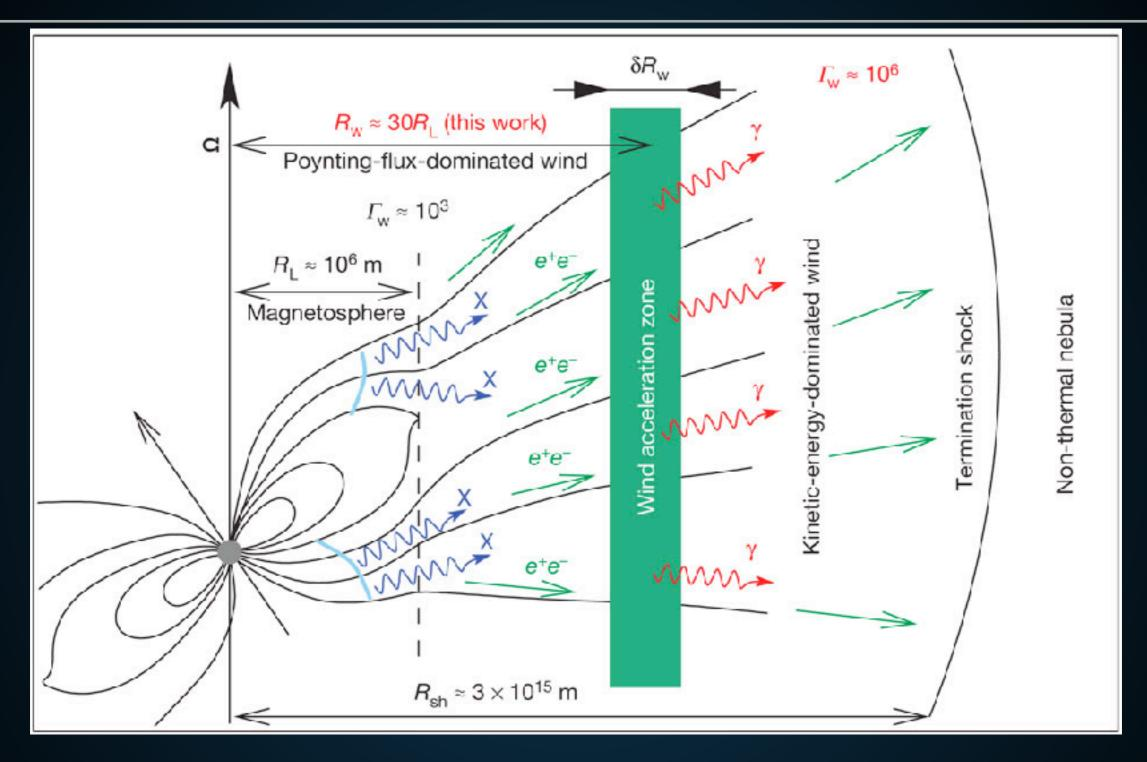


#### PRODUCTION OF ELECTRON AND POSITRON PAIRS



- ► Electrons boiled off the pulsar surface produce e<sup>+</sup>e<sup>-</sup> pairs
- Pair multiplicity is high, but model dependent.

#### PRODUCTION OF ELECTRON AND POSITRON PAIRS



- Final e<sup>+</sup>e<sup>-</sup> spectrum is model dependent.
- Understanding this is important for MSPs.

#### REACCELERATION IN THE PULSAR WIND NEBULA



- PWN termination shock:
  - Voltage Drop > 30 PV
  - e<sup>†</sup>e<sup>†</sup> energy > 1 PeV(known from synchrotron)

Resets e<sup>+</sup>e<sup>-</sup> spectrum.

- Many Possible Models:
  - 1st Order Fermi-Acceleration
  - Magnetic Reconnection
  - Shock-Driven Reconnection

Will remain agnostic to source of relativistic e+e-

Will assume a simple power-law spectrum with an exponential cutoff:

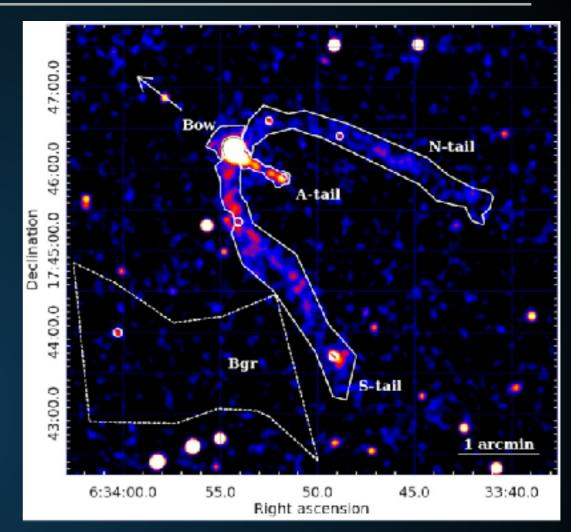
$$\frac{dN}{dE} = E^{-\alpha} \exp(-E/E_{\text{cut}})$$

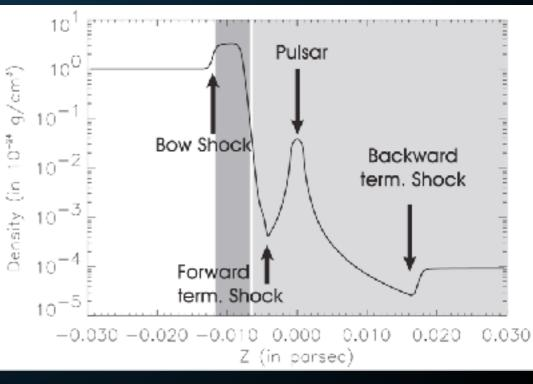
#### LOW-ENERGY OBSERVATIONS OF PULSAR WIND NEBULAE

- Extent of radio and X-Ray PWN is approximately 1 pc.
- Termination shock produced when ISM energy density overwhelms and stops the relativistic pulsar wind.

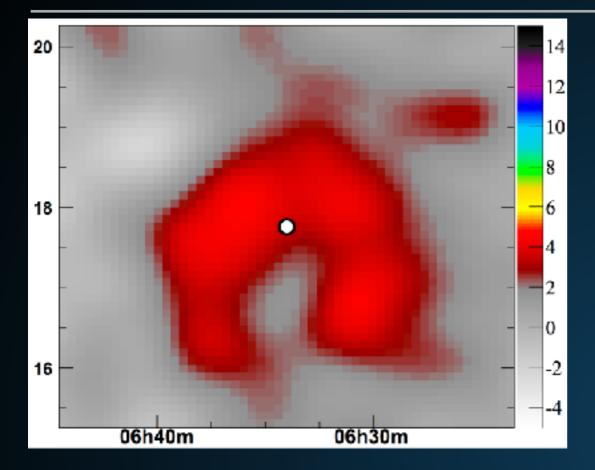
$$R_{
m PWN} \simeq 1.5 \left(rac{\dot{E}}{10^{35}\,{
m erg/s}}
ight)^{1/2} imes \ \left(rac{n_{
m gas}}{1\,{
m cm}^{-3}}
ight)^{-1/2} \left(rac{v}{100\,{
m km/s}}
ight)^{-3/2} {
m pc}$$

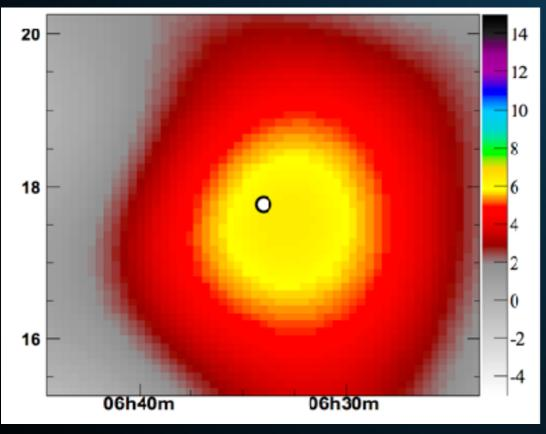
NOTE: The radial extent of PWN is explained by a known physical mechanism.





TeV observations inform pulsar models





Milagro observes very extended emission from Geminga (2.6<sup>+0.7</sup><sub>-0.9</sub>)

Corresponds to ~10 pc
 assuming Geminga distance is
 250 pc.

Note: Large distance uncertainty on Geminga:

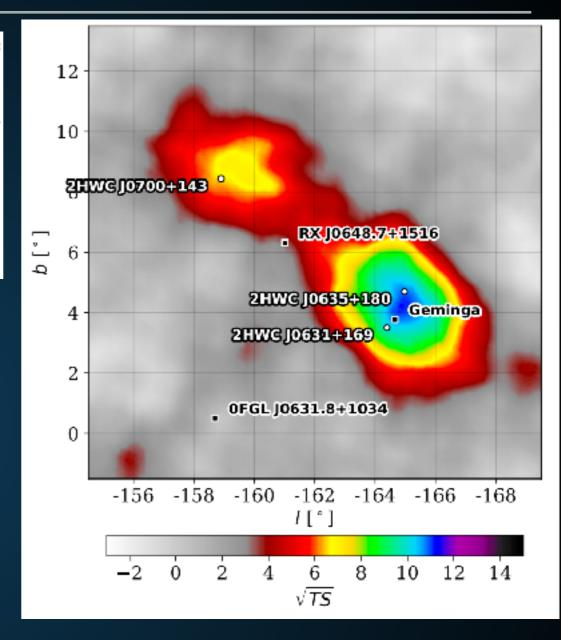
> 250 -80 pc

#### HAWC OBSERVATIONS OF GEMINGA AND MONOGEM

| Name              | Tested radius | Index            | $F_7 	imes 10^{15}$             | TeVCat  |
|-------------------|---------------|------------------|---------------------------------|---------|
|                   | [°]           |                  | $[{\rm TeV^{-1}cm^{-2}s^{-1}}]$ |         |
| 2HWC J0534+220    | -             | $-2.58 \pm 0.01$ | $184.7 \pm 2.4$                 | Crab    |
| $2HWC\ J0631+169$ | -             | $-2.57 \pm 0.15$ | $6.7 \pm 1.5$                   | Geminga |
| **                | 2.0           | $-2.23 \pm 0.08$ | $48.7 \pm 6.9$                  | Geminga |
| 2HWC J0635+180    | -             | $-2.56 \pm 0.16$ | $6.5 \pm 1.5$                   | Geminga |
| 2HWC J0700+143    | 1.0           | -2.17 $\pm$ 0.16 | $13.8 \pm 4.2$                  | -       |
| "                 | 2.0           | $-2.03 \pm 0.14$ | $23.0 \pm 7.3$                  | -       |

 HAWC confirms Geminga observation.





▶ Spatial extension for both systems is ~2°.

| Table 1 HGPS sources considered as firmly identified pulsar wind nebulae in the | firmly identified pulsar wind nebulae in this paper. |
|---|--|
|---|--|

|                          |              | -                                  |               |              |       |                 |                 |                |  |
|--------------------------|--------------|------------------------------------|---------------|--------------|-------|-----------------|-----------------|----------------|--|
| HGPS name                | ATNF name    | Canonical name                     | $\lg \dot{E}$ | $	au_{ m c}$ | d     | PSR offset      | Γ               | $R_{ m PWN}$   | $L_{1-10\mathrm{TeV}}$                 |
|                          |              |                                    |               | (kyr)        | (kpc) | (pc)            |                 | (pc)           | $(10^{33}\mathrm{erg}\mathrm{s}^{-1})$ |
| $J1813-178^{[1]}$        | J1813 - 1749 |                                    | 37.75         | 5.60         | 4.70  | < 2             | $2.07 \pm 0.05$ | $4.0 \pm 0.3$  | $19.0 \pm 1.5$                         |
| J1833-105                | J1833 - 1034 | $G21.5-0.9^{[2]}$                  | 37.53         | 4.85         | 4.10  | < 2             | $2.42 \pm 0.19$ | < 4            | $2.6 \pm 0.5$                          |
| J1514-591                | B1509-58     | MSH $15-52^{[3]}$                  | 37.23         | 1.56         | 4.40  | < 4             | $2.26 \pm 0.03$ | $11.1 \pm 2.0$ | $52.1 \pm 1.8$                         |
| J1930+188                | J1930+1852   | $G54.1+0.3^{[4]}$                  | 37.08         | 2.89         | 7.00  | < 10            | $2.6 \pm 0.3$   | < 9            | $5.5\pm1.8$                            |
| J1420-607                | J1420 - 6048 | Kookaburra (K2) <sup>[5]</sup>     | 37.00         | 13.0         | 5.61  | $5.1\pm1.2$     | $2.20 \pm 0.05$ | $7.9 \pm 0.6$  | $44 \pm 3$                             |
| J1849-000                | J1849 - 0001 | $IGR\ J18490-0000^{[6]}$           | 36.99         | 42.9         | 7.00  | < 10            | $1.97 \pm 0.09$ | $11.0 \pm 1.9$ | $12 \pm 2$                             |
| J1846 - 029              | J1846 - 0258 | Kes 75 <sup>[2]</sup>              | 36.91         | 0.728        | 5.80  | < 2             | $2.41 \pm 0.09$ | < 3            | $6.0 \pm 0.7$                          |
| J0835 - 455              | B0833 - 45   | $Vela X^{[7]}$                     | 36.84         | 11.3         | 0.280 | $2.37 \pm 0.18$ | $1.89 \pm 0.03$ | $2.9 \pm 0.3$  | $0.83 \pm 0.11^*$                      |
| $J1837-069^{[8]}$        | J1838 - 0655 |                                    | 36.74         | 22.7         | 6.60  | $17 \pm 3$      | $2.54 \pm 0.04$ | $41\pm4$       | $204 \pm 8$                            |
| J1418 - 609              | J1418 - 6058 | Kookaburra (Rabbit) <sup>[5]</sup> | 36.69         | 10.3         | 5.00  | $7.3 \pm 1.5$   | $2.26 \pm 0.05$ | $9.4 \pm 0.9$  | $31 \pm 3$                             |
| J1356-645 <sup>[9]</sup> | J1357 - 6429 |                                    | 36.49         | 7.31         | 2.50  | $5.5\pm1.4$     | $2.20 \pm 0.08$ | $10.1 \pm 0.9$ | $14.7 \pm 1.4$                         |
| $J1825 - 137^{[10]}$     | B1823 - 13   |                                    | 36.45         | 21.4         | 3.93  | $33 \pm 6$      | $2.38 \pm 0.03$ | $32\pm 2$      | $116 \pm 4$                            |
| J1119-614                | J1119 - 6127 | $G292.2 - 0.5^{[11]}$              | 36.36         | 1.61         | 8.40  | < 11            | $2.64 \pm 0.12$ | $14 \pm 2$     | $23 \pm 4$                             |
| $J1303-631^{[12]}$       | J1301 - 6305 |                                    | 36.23         | 11.0         | 6.65  | $20.5 \pm 1.8$  | $2.33 \pm 0.02$ | $20.6 \pm 1.7$ | $96 \pm 5$                             |

- HESS finds a large population of "TeV PWN"
- HESS systems have a higher spin down power, but are more distant.

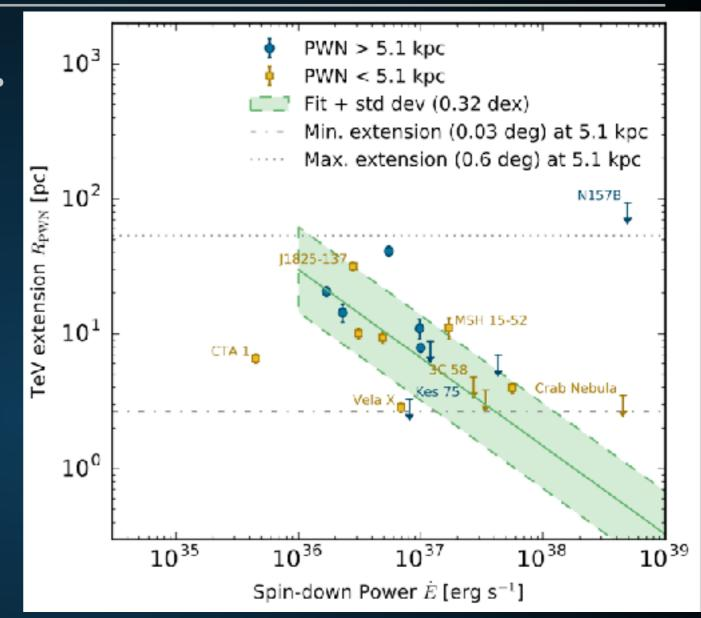
Table 4 Candidate pulsar wind nebulae from the pre-selection.

|               | 1              |               |              |                  |                 |                 |                 |                           |
|---------------|----------------|---------------|--------------|------------------|-----------------|-----------------|-----------------|---------------------------|
| HGPS name     | ATNF name      | $\lg \dot{E}$ | $	au_{ m c}$ | d                | PSR offset      | Γ               | $R_{ m PWN}$    | $L_{1-10\mathrm{TeV}}$    |
|               |                |               | (kyr)        | $(\mathrm{kpc})$ | (pc)            |                 | (pc)            | $(10^{33}{ m ergs^{-1}})$ |
| J1616-508 (1) | J1617 - 5055   | 37.20         | 8.13         | 6.82             | < 26            | $2.34 \pm 0.06$ | $28 \pm 4$      | $162 \pm 9$               |
| J1023 - 575   | J1023 - 5746   | 37.04         | 4.60         | 8.00             | < 9             | $2.36 \pm 0.05$ | $23.2 \pm 1.2$  | $67 \pm 5$                |
| J1809-193 (1) | J1811 - 1925   | 36.81         | 23.3         | 5.00             | $29 \pm 7$      | $2.38 \pm 0.07$ | $35 \pm 4$      | $53 \pm 3$                |
| J1857+026     | J1856+0245     | 36.66         | 20.6         | 9.01             | $21\pm 6$       | $2.57 \pm 0.06$ | $41 \pm 9$      | $118 \pm 13$              |
| J1640 - 465   | J1640-4631 (1) | 36.64         | 3.35         | 12.8             | < 20            | $2.55 \pm 0.04$ | $25 \pm 8$      | $210 \pm 12$              |
| J1641 - 462   | J1640-4631 (2) | 36.64         | 3.35         | 12.8             | $50 \pm 5$      | $2.50 \pm 0.11$ | < 14            | $17 \pm 4$                |
| J1708 - 443   | B1706-44       | 36.53         | 17.5         | 2.60             | $17\pm3$        | $2.17 \pm 0.08$ | $12.7 \pm 1.4$  | $6.6 \pm 0.9$             |
| J1908+063     | J1907 + 0602   | 36.45         | 19.5         | 3.21             | $21 \pm 3$      | $2.26 \pm 0.06$ | $27.2 \pm 1.5$  | $28 \pm 2$                |
| J1018-589A    | J1016-5857 (1) | 36.41         | 21.0         | 8.00             | $47.5 \pm 1.6$  | $2.24 \pm 0.13$ | < 4             | $8.1\pm1.4$               |
| J1018 - 589B  | J1016-5857 (2) | 36.41         | 21.0         | 8.00             | $25\pm7$        | $2.20 \pm 0.09$ | $21 \pm 4$      | $23 \pm 5$                |
| J1804 - 216   | B1800-21       | 36.34         | 15.8         | 4.40             | $18\pm 5$       | $2.69 \pm 0.04$ | $19 \pm 3$      | $42.5 \pm 2.0$            |
| J1809-193(2)  | J1809 - 1917   | 36.26         | 51.3         | 3.55             | < 17            | $2.38 \pm 0.07$ | $25 \pm 3$      | $26.9 \pm 1.5$            |
| J1616-508 (2) | B1610 - 50     | 36.20         | 7.42         | 7.94             | $60 \pm 7$      | $2.34 \pm 0.06$ | $32 \pm 5$      | $220 \pm 12$              |
| J1718 - 385   | J1718 - 3825   | 36.11         | 89.5         | 3.60             | $5.4 \pm 1.6$   | $1.77 \pm 0.06$ | $7.2 \pm 0.9$   | $4.6 \pm 0.8$             |
| J1026 - 582   | J1028 - 5819   | 35.92         | 90.0         | 2.33             | $9 \pm 2$       | $1.81 \pm 0.10$ | $5.3 \pm 1.6$   | $1.7 \pm 0.5$             |
| J1832 - 085   | B1830-08 (1)   | 35.76         | 147          | 4.50             | $23.3 \pm 1.5$  | $2.38 \pm 0.14$ | < 4             | $1.7 \pm 0.4$             |
| J1834 - 087   | B1830-08 (2)   | 35.76         | 147          | 4.50             | $32.3 \pm 1.9$  | $2.61 \pm 0.07$ | $17 \pm 3$      | $25.8 \pm 2.0$            |
| J1858+020     | J1857+0143     | 35.65         | 71.0         | 5.75             | $38 \pm 3$      | $2.39 \pm 0.12$ | $7.9 \pm 1.6$   | $7.1 \pm 1.5$             |
| J1745 - 303   | B1742-30 (1)   | 33.93         | 546          | 0.200            | $1.42 \pm 0.15$ | $2.57 \pm 0.06$ | $0.62 \pm 0.07$ | $0.014 \pm 0.003$         |
| J1746 - 308   | B1742-30(2)    | 33.93         | 546          | 0.200            | < 1.1           | $3.3 \pm 0.2$   | $0.56 \pm 0.12$ | $0.009 \pm 0.003$         |

- HESS finds a large population of "TeV PWN"
- HESS systems have a higher spin down power, but are more distant.

TeV PWN are much larger.

Particularly true in lowenergy systems.



# NOTE: This has the opposite energy dependence as the

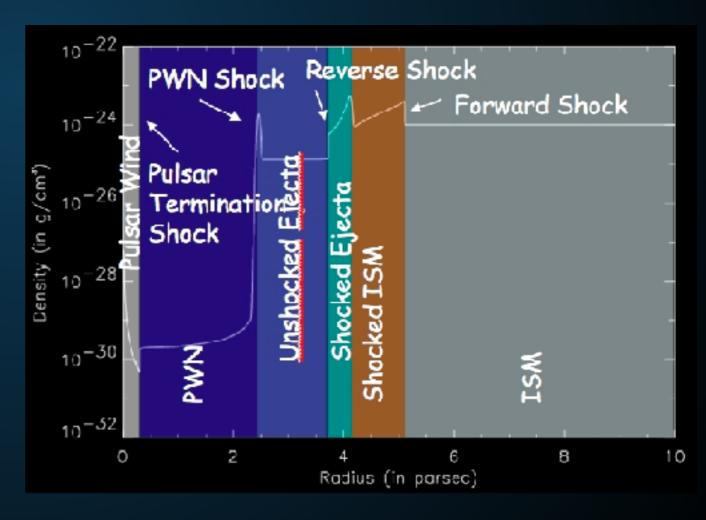
X-Ray PWN.

$$R_{
m PWN} \simeq 1.5 \left(rac{\dot{E}}{10^{35}\,{
m erg/s}}
ight)^{1/2} imes \ \left(rac{n_{
m gas}}{1\,{
m cm}^{-3}}
ight)^{-1/2} \left(rac{v}{100\,{
m km/s}}
ight)^{-3/2} {
m pc}$$

- TeV halos are a new feature
  - 3 orders of magnitude larger than PWN in volume
  - Opposite energy dependence

 PWN are morphologically connected to the physics of the termination shock

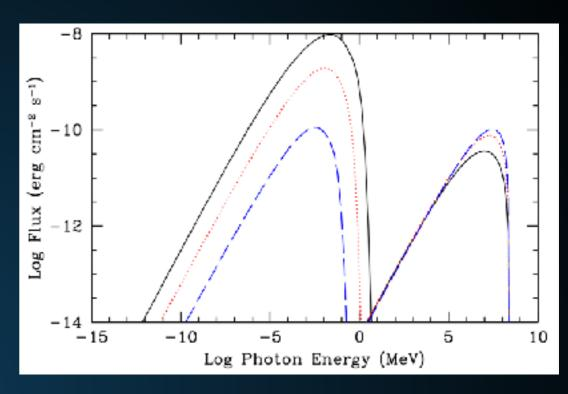
TeV halos need a similar morphological description.

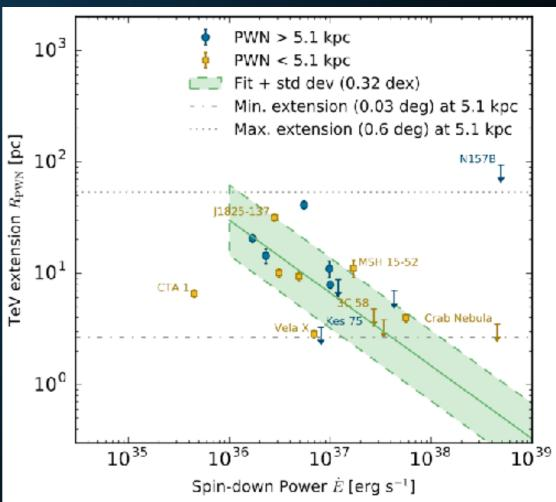


Maybe TeV electrons propagate farther?

- ► Energy loss time-scale: E<sup>-1</sup>.
- Propagation Distance in t: E<sup>0.16</sup>.
- ▶ Size of Halo: E<sup>-0.33</sup>.

Moving from PeV to ~50 TeV electrons leads to 10x larger radius.





 Will now use Geminga as a standard template for TeV halos.

- Bright (nearby)
- High latitude (low background)
- Middle-Aged (no associated SNR)

Would get same (actually slightly better) results if we used Monogem.

It is not energetically possible for Geminga to produce the magnetic field or ISRF that these electrons interact with.

$$U = \frac{1}{8\pi} B^{2} = \frac{(10\mu G)^{2}}{8\pi}$$

$$= 4 \times 10^{-12} \frac{ers}{cm^{3}}$$

$$= 4 \times 10^{-12} \frac{ers}{cm^{3}}$$

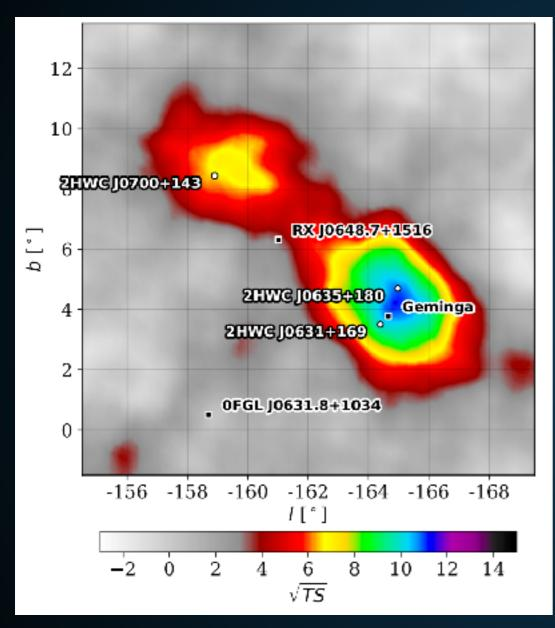
$$\int_{0}^{10} e^{r} U dV = 5 \times 10^{-9} erg \frac{38 ers}{5}$$

$$4 \text{ Magnetic Flux} \approx 5 \times 10^{-3} \frac{ers}{5}$$

We can use typical ISM values (5 μG; 1 eV cm<sup>-3</sup>) to characterize interactions.

Nearly equal energy to synchrotron and ICS.

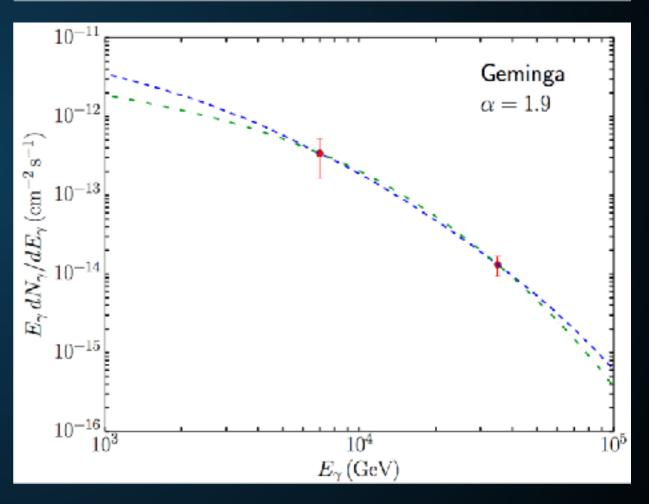
# **Geminga is Bright**



Indicative of significant electron cooling

# Geminga has a hard-spectrum

| Name           | Tested radius | Index            | $F_7 \times 10^{15}$     | TeVCat  |
|----------------|---------------|------------------|--------------------------|---------|
|                | [6]           | [T               | $[eV^{-1}em^{-2}s^{-1}]$ |         |
| 2HWC J0631+169 | -             | $-2.57 \pm 0.15$ | $6.7 \pm 1.5$            | Geminga |
| n              | 2.0           | $-2.23 \pm 0.08$ | $48.7 \pm 6.9$           | Geminga |
| 2HWC J0635+180 | -             | $-2.56 \pm 0.16$ | $6.5\pm1.5$              | Geminga |



Indicative of minimal electron cooling

Measured Geminga flux translates to an intensity:

For the best-fit spectrum, this requires an e<sup>+</sup>e<sup>-</sup> injection:

$$3.8 \times 10^{33} \text{ erg s}^{-1}$$

Total Spindown Power of Geminga is:

$$3.4 \times 10^{34} \text{ erg s}^{-1}$$

Roughly 10% conversion efficiency to e<sup>+</sup>e<sup>-</sup>!

Energy constraints demand that ~30 TeV electrons lose the majority of their energy before exiting TeV halo.

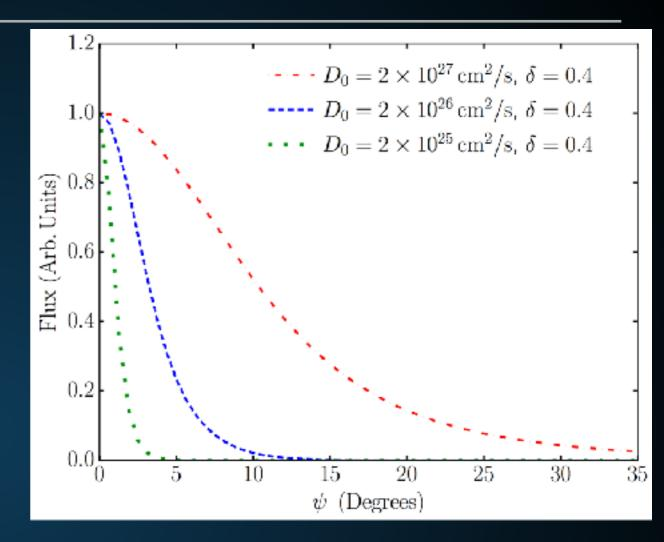
This strongly constrains the efficiency of particle propagation near the halo.

$$D = \frac{L^2}{6T} = \frac{(10 \text{ pc})^2}{6(3.1 \times 10^4 \text{ yr})} = \frac{(3.08 \times 10^{19} \text{ cm})^2}{5.86 \times 10^{12} \text{ s}}$$

Provides strong evidence for new morphological feature.

#### **COSMIC-RAY DIFFUSION IN A TEV HALO**

- Actual source of particle propagation is unknown:
  - Diffusion
  - Advection



- Particle propagation near pulsars must be orders of magnitude less efficient than typical for the ISM.
- Continues far outside the termination shock of a pulsar with no SNR.

#### **SPECTRUM OF TEV HALOS**

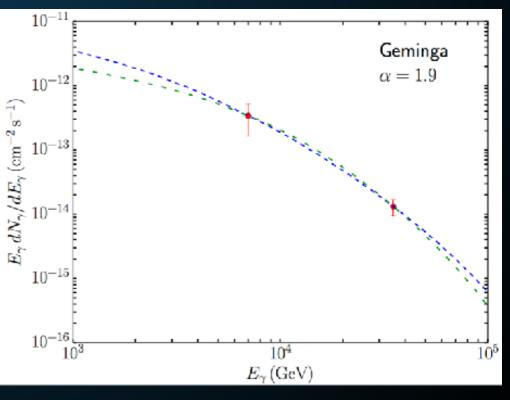
Geminga has a hard gamma-ray spectrum

| Name           | Tested radius | Index            | $F_7 	imes 10^{15}$      | TeVCat  |
|----------------|---------------|------------------|--------------------------|---------|
|                | [°]           | T]               | $[eV^{-1}cm^{-2}s^{-1}]$ |         |
| 2HWC J0631+169 | -             | $-2.57\pm0.15$   | $6.7 \pm 1.5$            | Geminga |
| 21             | 2.0           | $-2.23 \pm 0.08$ | $48.7 \pm 6.9$           | Geminga |
| 2HWC J0635+180 | -             | $-2.56 \pm 0.16$ | $6.5 \pm 1.5$            | Geminga |

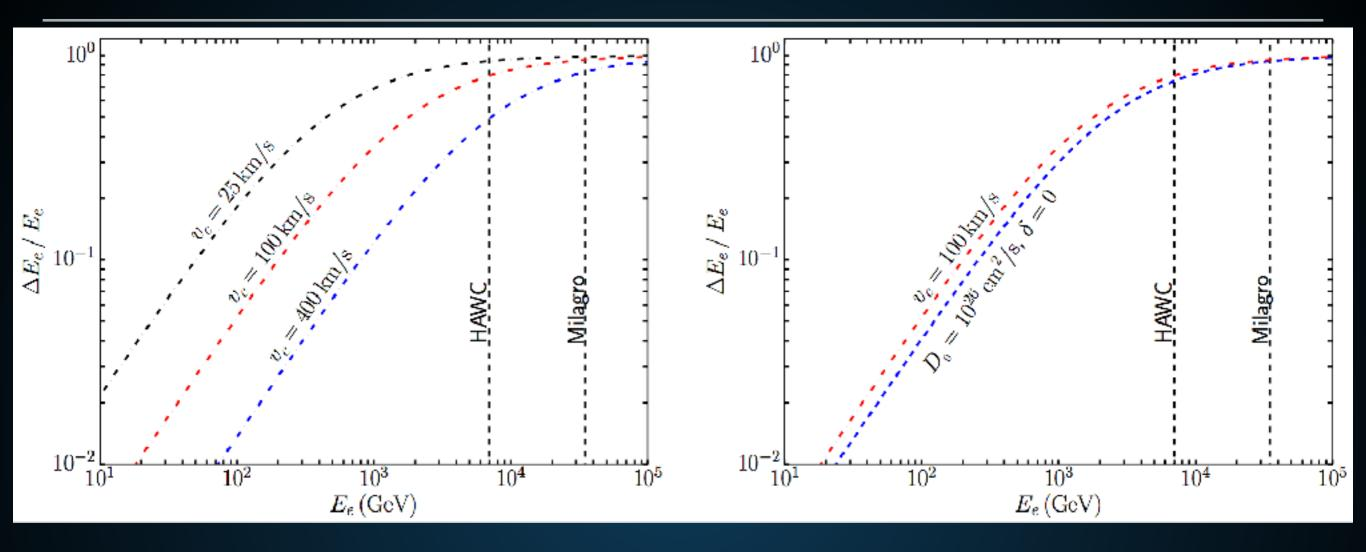
- Electrons cannot be completely cooled, or else gammaray spectrum would be too soft (Klein-Nishina effects)
- Combined with Milagro observation

at 30 TeV, this requires:

- $\rightarrow$  -1.9 <  $\alpha$  < -1.5
- $\mathbf{E}_{cut} \cong \mathbf{50} \, \mathbf{TeV}$



#### WHAT ABOUT THE LOW-ENERGY ELECTRONS?



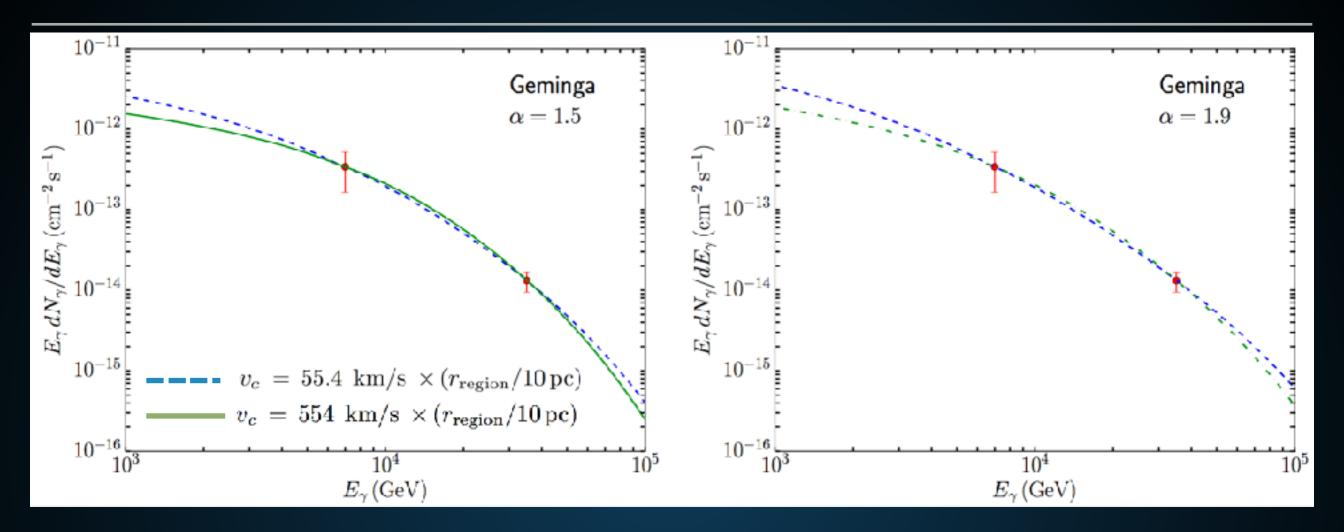
Low-energy electrons lose energy slower, must escape.

 This is true in both convective and most diffusive (Kolmogorov, Kraichnian) scenarios.

$$\frac{T_{D:f:f} \sim \frac{L^2}{D_o E^{\delta}} T_{loss} \sim E^{-1}}{\left(\frac{\Delta E}{E}\right) \sim \frac{T_{D:f:f}}{T_{loss}} \sim E^{1-\delta}}$$

More generically, low-energy electrons can only be confined if the diffusion is Bohmian (diffusion coefficient scales as E<sup>1</sup>.)

#### **GEMINGA SPECTRUM INDICATIVE OF CONVECTION**



- However, Bohmian diffusion is incompatible with the gamma-ray spectrum.
- If low-energy electrons are cooled, the spectrum at 7 TeV should be significantly softer.

These arguments only set a <u>lower limit</u> on the TeV halo size.

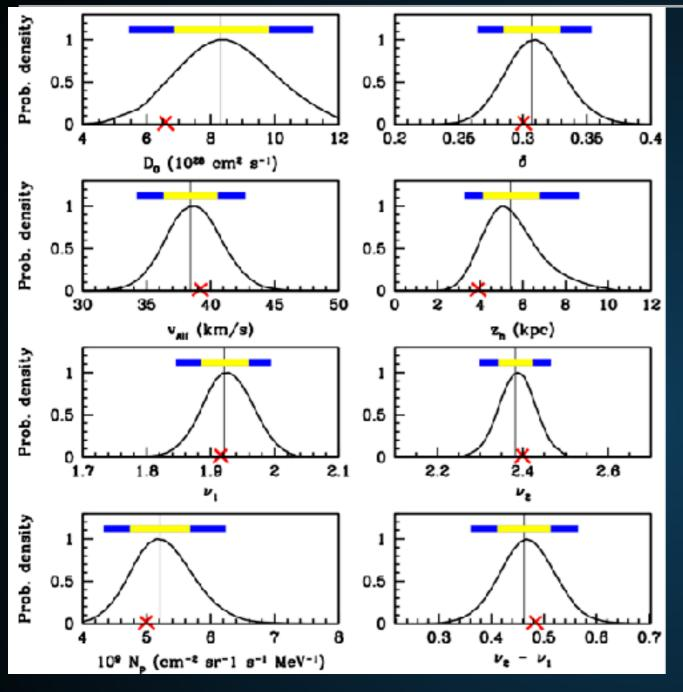
What if TeV halos are much larger, but the TeV electrons die at ~10 pc?

Will need to answer this question on the population level. New Assumption: Geminga is typical of a 100-400 kyr pulsar.

Two Nearest Systems Observed: Geminga, Monogem

Indications of many similar HESS sources.

#### EFFECT OF TEV HALOS ON ISM PROPAGATION



 Multiple cosmic-ray observations indicate that the average diffusion constant is ~5x10<sup>28</sup> cm<sup>2</sup>s<sup>-1</sup>

Inhibited cosmic-ray propagation in TeV halos must not substantially affect this number.

$$f \sim \frac{N_{\rm region} \times \frac{4\pi}{3} r_{\rm region}^3}{\pi R_{\rm MW}^2 \times 2z_{\rm MW}}$$

$$\sim 0.25 \times \left(\frac{r_{\rm region}}{100\,{\rm pc}}\right)^3 \left(\frac{\dot{N}_{\rm SN}}{0.03\,{\rm yr}^{-1}}\right) \left(\frac{\tau_{\rm region}}{10^6\,{\rm yr}}\right) \left(\frac{20\,{\rm kpc}}{R_{\rm MW}}\right)^2 \left(\frac{200\,{\rm pc}}{z_{\rm MW}}\right)$$

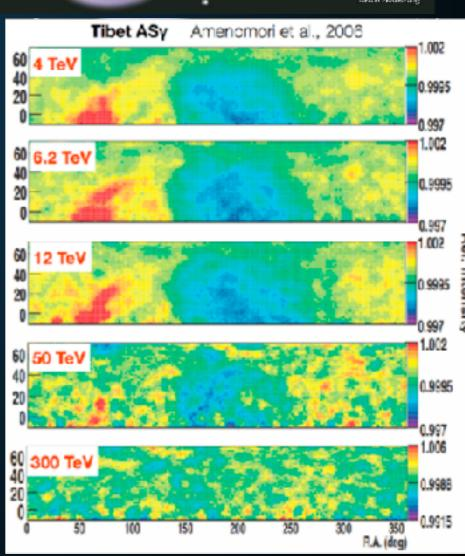
#### **CAN WE BE INSIDE A TEV HALO?**

We probably cannot be inside a TeV halo without affecting cosmic-ray anisotropies.

If we are at the center of a TeV halo, it must be huge.

 Would make understanding the e<sup>+</sup>e<sup>-</sup> flux even more difficult.





## Implication I:

Most TeV gamma-ray sources are TeV halos.

#### TEV HALOS ARE A GENERIC FEATURE OF PULSARS

| 2HWC      | ATNF       | Distance | Angular    | Projected  | Expected                   | Actual                     | Flux  | Expected  | Actual    | Age   | Chance  |
|-----------|------------|----------|------------|------------|----------------------------|----------------------------|-------|-----------|-----------|-------|---------|
| Name      | Name       | (kpc)    | Separation | Separation | Flux ( $\times 10^{-15}$ ) | Flux ( $\times 10^{-15}$ ) | Ratio | Extension | Extension | (kyr) | Overlap |
| J0700+143 | B0656+14   | 0.29     | 0.18°      | 0.91 pc    | 43.0                       | 23.0                       | 1.87  | 2.0°      | 1.73°     | 111   | 0.0     |
| J0631+169 | J0633+1746 | 0.25     | 0.89°      | 3.88 pc    | 48.7                       | 48.7                       | 1.0   | 2.0°      | 2.0°      | 342   | 0.0     |
| J1912+099 | J1913+1011 | 4.61     | 0.34°      | 27.36 pc   | 13.0                       | 36.6                       | 0.36  | 0.11°     | 0.7°      | 169   | 0.30    |
| J2031+415 | J2032+4127 | 1.70     | 0.11°      | 3.26 pc    | 5.59                       | 61.6                       | 0.091 | 0.29°     | 0.7°      | 181   | 0.002   |
| J1831-098 | J1831-0952 | 3.68     | 0.04°      | 2.57 pc    | 7.70                       | 95.8                       | 0.080 | 0.14°     | 0.9°      | 128   | 0.006   |

## > 5 / 39 sources in the 2HWC catalog are correlated with bright, middle-aged (100 – 400 kyr) pulsars.

| OTTW/C    | ATINIE     | Distance | Amoulos    | Decidented | Eumantad                                 | Antual                     | IZI   | Tumostad    | A atual   | A     | Change  |
|-----------|------------|----------|------------|------------|--|----------------------------|-------|-------------|-----------|-------|---------|
| 2HWC      | ATNF       | Distance |            | Projected  |  | Actual                     | Flux  | 1           |           | 0     | ! !     |
| Name      | Name       | (kpc)    | Separation | Separation | $ \operatorname{Flux}(\times 10^{-15}) $ | $[Flux (\times 10^{-15})]$ | Ratio | Extension ' | Extension | (kyr) | Overlap |
| J1930+188 | J1930+1852 | 7.0      | 0.03°      | 3.67 pc    | 23.2                                     | 9.8                        | 2.37  | 0.07°       | 0.0°      | 2.89  | 0.002   |
| J1814-173 | J1813-1749 | 4.7      | 0.54°      | 44.30 pc   | 243                                      | 152                        | 1.60  | 0.11°       | 1.0°      | 5.6   | 0.61    |
| J2019+367 | J2021+3651 | 1.8      | 0.27°      | 8.48 pc    | 99.8                                     | 58.2                       | 1.71  | 0.28°       | 0.7°      | 17.2  | 0.04    |
| J1928+177 | J1928+1746 | 4.34     | 0.03°      | 2.27 pc    | 8.08                                     | 10.0                       | 0.81  | 0.11°       | 0.0°      | 82.6  | 0.002   |
| J1908+063 | J1907+0602 | 2.58     | 0.36°      | 16.21 pc   | 40.0                                     | 85.0                       | 0.47  | 0.2°        | 0.8°      | 19.5  | 0.26    |
| J2020+403 | J2021+4026 | 2.15     | 0.18°      | 6.75 pc    | 2.48                                     | 18.5                       | 0.134 | 0.23°       | 0.0°      | 77    | 0.01    |
| J1857+027 | J1856+0245 | 6.32     | 0.12°      | 13.24 pc   | 11.0                                     | 97.0                       | 0.11  | 0.08°       | 0.9°      | 20.6  | 0.06    |
| J1825-134 | J1826-1334 | 3.61     | 0.20°      | 12.66 pc   | 20.5                                     | 249                        | 0.082 | 0.14°       | 0.9°      | 21.4  | 0.14    |
| J1837-065 | J1838-0655 | 6.60     | 0.38°      | 43.77 pc   | 12.0                                     | 341                        | 0.035 | 0.08°       | 2.0°      | 22.7  | 0.48    |
| J1837-065 | J1837-0604 | 4.78     | 0.50°      | 41.71 pc   | 8.3                                      | 341                        | 0.024 | 0.10°       | 2.0°      | 33.8  | 0.68    |
| J2006+341 | J2004+3429 | 10.8     | 0.42°      | 80.07 pc   | 0.48                                     | 24.5                       | 0.019 | 0.04°       | 0.9°      | 18.5  | 0.08    |

- 12 others with young pulsars (2.36 chance overlaps)
- Young pulsars may be contaminated by SNR.

#### STEP I: TEV HALOS ARE A GENERIC FEATURE OF PULSARS

| 2HWC      | ATNF       | Distance | Angular    | Projected  |                            | Actual                     |       | Expected  | Actual    | Age   | Chance  |
|-----------|------------|----------|------------|------------|----------------------------|----------------------------|-------|-----------|-----------|-------|---------|
| Name      | Name       | (kpc)    | Separation | Separation | Flux ( $\times 10^{-15}$ ) | Flux ( $\times 10^{-15}$ ) | Ratio | Extension | Extension | (kyr) | Overlap |
| J0700+143 | B0656+14   | 0.29     | 0.18°      | 0.91 pc    | 43.0                       | 23.0                       | 1.87  | 2.0°      | 1.73°     | 111   | 0.0     |
| J0631+169 | J0633+1746 | 0.25     | 0.89°      | 3.88 pc    | 48.7                       | 48.7                       | 1.0   | 2.0°      | 2.0°      | 342   | 0.0     |
| J1912+099 | J1913+1011 | 4.61     | 0.34°      | 27.36 pc   | 13.0                       | 36.6                       | 0.36  | 0.11°     | 0.7°      | 169   | 0.30    |
| J2031+415 | J2032+4127 | 1.70     | 0.11°      | 3.26 pc    | 5.59                       | 61.6                       | 0.091 | 0.29°     | 0.7°      | 181   | 0.002   |
| J1831-098 | J1831-0952 | 3.68     | 0.04°      | 2.57 pc    | 7.70                       | 95.8                       | 0.080 | 0.14°     | 0.9°      | 128   | 0.006   |

- There are 57 middle-aged pulsars in the HAWC field of view.
- Can produce a ranked list of the spin-down flux of these systems (spin-down luminosity divided by distance squared).

If TeV halo luminosity is correlated to spin-down power, these should be among the brightest systems.

STEP I: TEV HALOS ARE A GENERIC FEATURE OF PULSARS

| ATNF Name  | Dec. (°) | Distance (kpc) | Age (kyr) | Spindown Lum. (erg s <sup>-1</sup> ) | Spindown Flux (erg s <sup>-1</sup> kpc <sup>-2</sup> ) | 2HWC           |
|------------|----------|----------------|-----------|--------------------------------------|--|----------------|
| J0633+1746 | 17.77    | 0.25           | 342       | 3.2e34                               | 4.1e34   | 2HWC J0631+169 |
| B0656+14   | 14.23    | 0.29           | 111       | 3.8e34                               | 3.6e34   | 2HWC J0700+143 |
| B1951+32   | 32.87    | 3.00           | 107       | 3.7e36                               | 3.3e34   | _              |
| J1740+1000 | 10.00    | 1.23           | 114       | 2.3e35                               | 1.2e34   | _              |
| J1913+1011 | 10.18    | 4.61           | 169       | 2.9e36                               | 1.1e34   | 2HWC J1912+099 |
| J1831-0952 | -9.86    | 3.68           | 128       | 1.1e36                               | 6.4e33   | 2HWC J1831-098 |
| J2032+4127 | 41.45    | 1.70           | 181       | 1.7e35                               | 4.7e33   | 2HWC J2031+415 |
| B1822-09   | -9.58    | 0.30           | 232       | 4.6e33                               | 4.1e33   | _              |
| B1830-08   | -8.45    | 4.50           | 147       | 5.8e35                               | 2.3e33   | _              |
| J1913+0904 | 9.07     | 3.00           | 147       | 1.6e35                               | 1.4e33   | _              |
| B0540+23   | 23.48    | 1.56           | 253       | 4.1e34                               | 1.4e33   | _              |
|            |          |                |           |                                      |  |                |

The five pulsars associated with TeV emission are among the seven brightest sources.

Private communication with the HAWC collaboration reveals that the missing two sources are currently 2-3σ excesses!

$$\phi_{\rm TeV\;halo} = \left(\frac{\dot{E}_{\rm psr}}{\dot{E}_{\rm Geminga}}\right) \left(\frac{d_{\rm Geminga}^2}{d_{\rm psr}^2}\right) \phi_{\rm Geminga}$$

$$\theta_{\mathrm{TeV\ halo}} = \left(\frac{d_{\mathrm{Geminga}}}{d_{\mathrm{psr}}}\right) \theta_{\mathrm{Geminga}}$$

- Assume that every pulsar converts an equivalent fraction of its spin-down power into the TeV halo flux.
- Can then calculate the TeV flux and extension of every TeV halo based on its spin-down power, and the observations of Geminga.
- Note: Using Monogem would increases fluxes by nearly a factor of 2.

#### HAWC SENSITIVITY AFTER 10 YEARS

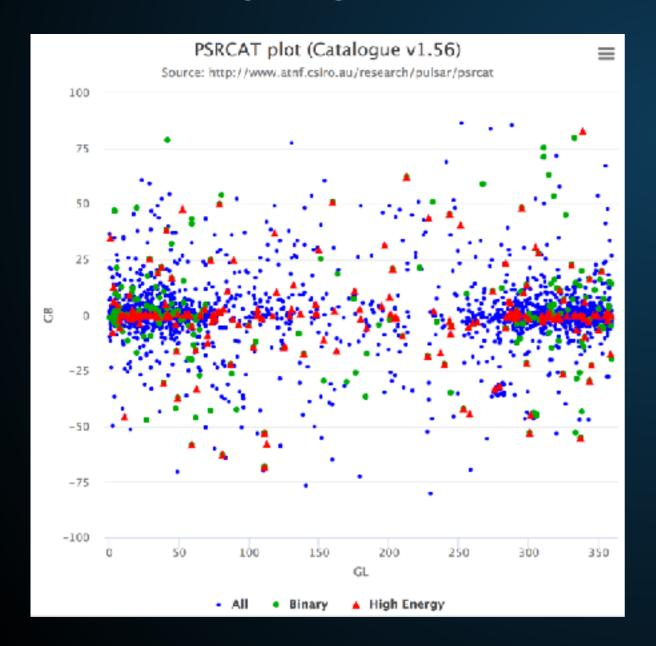
| ATNF Name  | Dec. (°) | Distance (kpc) | Age (kyr) | Spindown Lum. (erg s <sup>-1</sup> ) | Spindown Flux (erg s <sup>-1</sup> kpc <sup>-2</sup> ) | 2HWC           |
|------------|----------|----------------|-----------|--------------------------------------|--|----------------|
| J0633+1746 | 17.77    | 0.25           | 342       | 3.2e34                               | 4.1e34   | 2HWC J0631+169 |
| B0656+14   | 14.23    | 0.29           | 111       | 3.8e34                               | 3.6e34   | 2HWC J0700+143 |
| B1951+32   | 32.87    | 3.00           | 107       | 3.7e36                               | 3.3e34   | _              |
| J1740+1000 | 10.00    | 1.23           | 114       | 2.3e35                               | 1.2e34   | _              |
| J1913+1011 | 10.18    | 4.61           | 169       | 2.9e36                               | 1.1e34   | 2HWC J1912+099 |
| J1831-0952 | -9.86    | 3.68           | 128       | 1.1e36                               | 6.4e33   | 2HWC J1831-098 |
| J2032+4127 | 41.45    | 1.70           | 181       | 1.7e35                               | 4.7e33   | 2HWC J2031+415 |
| B1822-09   | -9.58    | 0.30           | 232       | 4.6e33                               | 4.1e33   | _              |
| B1830-08   | -8.45    | 4.50           | 147       | 5.8e35                               | 2.3e33   | _              |
| J1913+0904 | 9.07     | 3.00           | 147       | 1.6e35                               | 1.4e33   | _              |
| B0540+23   | 23.48    | 1.56           | 253       | 4.1e34                               | 1.4e33   | _              |
|            |          |                |           |                                      |  |                |

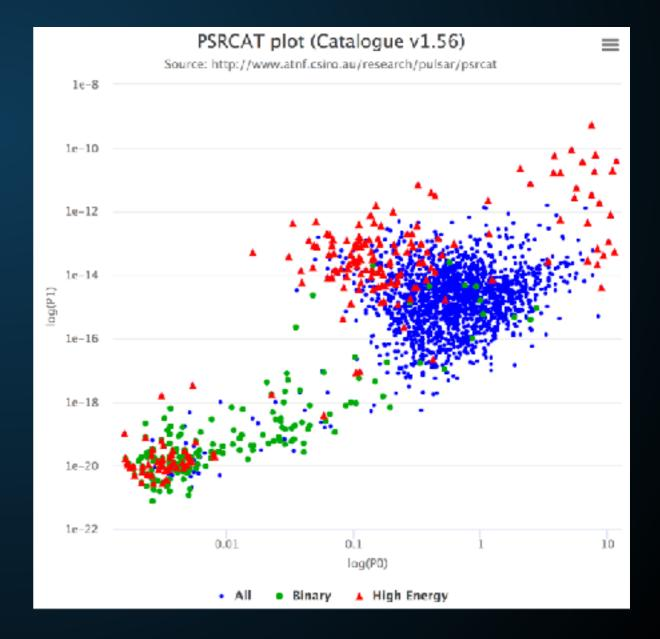
▶ HAWC will eventually reach a flux sensitivity of 0.02 Geminga

- Will observe
  - TeV halos from a dozen middle-aged ATNF pulsars.
  - ▶ TeV halos from ~40 additional young pulsars.

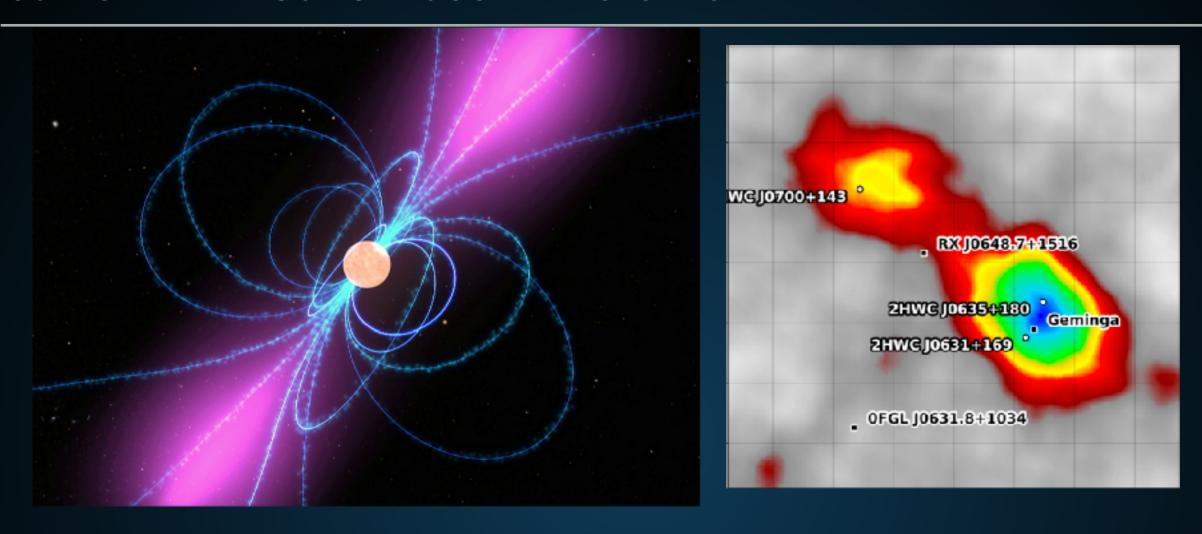
Pulsations detected from 2613 systems.

### Vast majority in radio.





#### **USING TEV HALOS TO DISCOVER PULSARS**



- Multi-wavelength emission from pulsar is beamed.
- 30 kyr propagation time of TeV halo implies the emission is isotropic.
- Can find off-beam pulsars by detecting the TeV halo.

Tauris and Manchester (1998) calculated the beaming angle from a population of young and middle-aged pulsars.

$$f = \left[1.1 \left(\log_{10} \left(\frac{\tau}{100 \,\mathrm{Myr}}\right)\right)^2 + 15\right] \%$$

This varies between 15-30%.

1/f pulsars are unseen in radio surveys.

#### **MISSING TEV HALOS**

| 2HWC      | ATNF       | Distance     |            | Projected  |                            | Actual                     | Flux  | Expected  | Actual    | Age   | Chance  |
|-----------|------------|--------------|------------|------------|----------------------------|----------------------------|-------|-----------|-----------|-------|---------|
| Name      | Name       | (kpc)        | Separation | Separation | Flux ( $\times 10^{-15}$ ) | Flux ( $\times 10^{-15}$ ) | Ratio | Extension | Extension | (kyr) | Overlap |
| J0700+143 | B0656+14   | 0.29         | 0.18°      | 0.91 pc    | 43.0                       | 23.0                       | 1.87  | 2.0°      | 1.73°     | 111   | 0.0     |
| J0631+169 | J0633+1746 | 0.25         | 0.89°      | 3.88 pc    | 48.7                       | 48.7                       | 1.0   | 2.0°      | 2.0°      | 342   | 0.0     |
| J1912+099 | J1913+1011 | <b>4.6</b> 1 | 0.34°      | 27.36 pc   | 13.0                       | 36.6                       | 0.36  | 0.11°     | 0.7°      | 169   | 0.30    |
| J2031+415 | J2032+4127 | 1.70         | 0.11°      | 3.26 pc    | 5.59                       | 61.6                       | 0.091 | 0.29°     | 0.7°      | 181   | 0.002   |
| J1831-098 | J1831-0952 | 3.68         | 0.04°      | 2.57 pc    | 7.70                       | 95.8                       | 0.080 | 0.14°     | 0.9°      | 128   | 0.006   |

| 2HWC      | ATNF       | Distance | Angular    | Projected  | Expected                   | Actual                     | Flux  | Expected  | Actual        | Age   | Chance  |
|-----------|------------|----------|------------|------------|----------------------------|----------------------------|-------|-----------|---------------|-------|---------|
| Name      | Name       | (kpc)    | Separation | Separation | Flux ( $\times 10^{-15}$ ) | Flux ( $\times 10^{-15}$ ) | Ratio | Extension | Extension     | (kyr) | Overlap |
| J1930+188 | J1930+1852 | 7.0      | 0.03°      | 3.67 pc    | 23.2                       | 9.8                        | 2.37  | 0.07°     | 0.0°          | 2.89  | 0.002   |
| J1814-173 | J1813-1749 | 4.7      | 0.54°      | 44.30 pc   | 243                        | 152                        | 1.60  | 0.11°     | 1.0°          | 5.6   | 0.61    |
| J2019+367 | J2021+3651 | 1.8      | 0.27°      | 8.48 pc    | 99.8                       | 58.2                       | 1.71  | 0.28°     | 0.7°          | 17.2  | 0.04    |
| J1928+177 | J1928+1746 | 4.34     | 0.03°      | 2.27 pc    | 8.08                       | 10.0                       | 0.81  | 0.11°     | 0.0°          | 82.6  | 0.002   |
| J1908+063 | J1907+0602 | 2.58     | 0.36°      | 16.21 pc   | 40.0                       | 85.0                       | 0.47  | 0.2°      | 0.8°          | 19.5  | 0.26    |
| J2020+403 | J2021+4026 | 2.15     | 0.18°      | 6.75 pc    | 2.48                       | 18.5                       | 0.134 | 0.23°     | $0.0^{\circ}$ | 77    | 0.01    |
| J1857+027 | J1856+0245 | 6.32     | 0.12°      | 13.24 pc   | 11.0                       | 97.0                       | 0.11  | 0.08°     | 0.9°          | 20.6  | 0.06    |
| J1825-134 | J1826-1334 | 3.61     | 0.20°      | 12.66 pc   | 20.5                       | 249                        | 0.082 | 0.14°     | 0.9°          | 21.4  | 0.14    |
| J1837-065 | J1838-0655 | 6.60     | 0.38°      | 43.77 pc   | 12.0                       | 341                        | 0.035 | 0.08°     | 2.0°          | 22.7  | 0.48    |
| J1837-065 | J1837-0604 | 4.78     | 0.50°      | 41.71 pc   | 8.3                        | 341                        | 0.024 | 0.10°     | 2.0°          | 33.8  | 0.68    |
| J2006+341 | J2004+3429 | 10.8     | 0.42°      | 80.07 pc   | 0.48                       | 24.5                       | 0.019 | 0.04°     | 0.9°          | 18.5  | 0.08    |

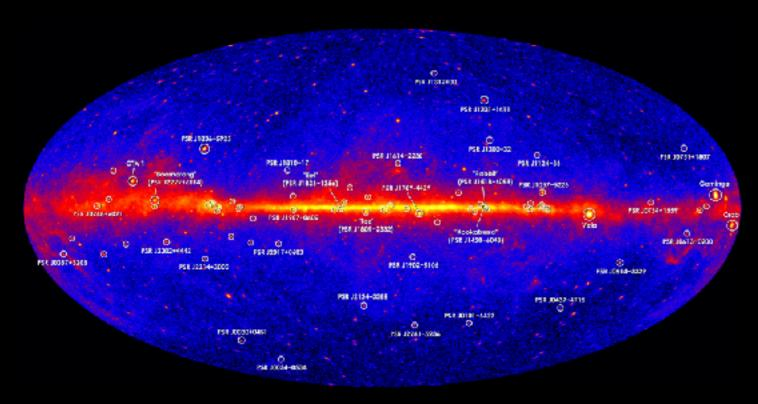
- The beaming fractions predicts that 56<sup>+15</sup><sub>-11</sub> TeV halos are currently observed by HAWC.
- However, only 39 total HAWC sources
- Chance overlaps, SNR contamination must be taken into account.

#### **EVENTUAL TEV HALO DETECTIONS**

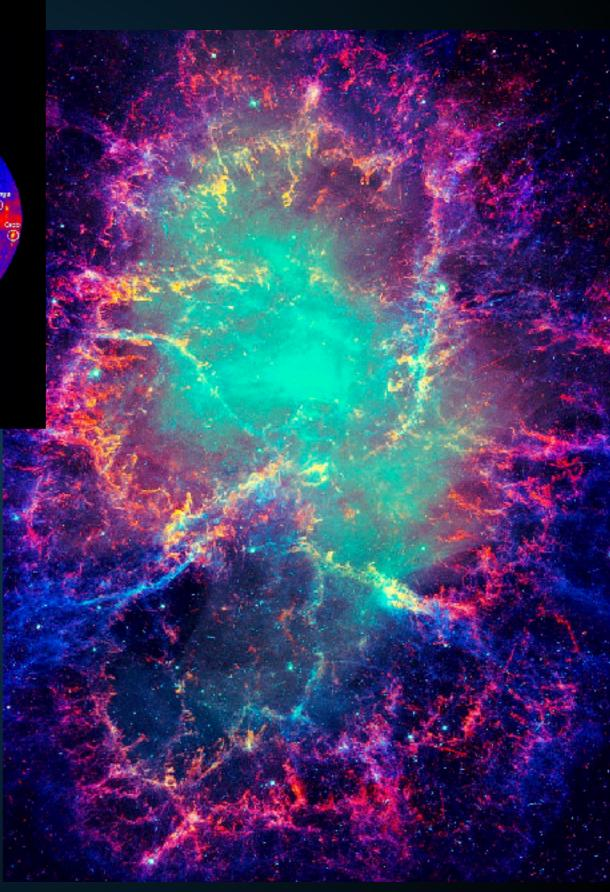
| ATNF Name  | Dec. (°) | Distance (kpc) | Age (kyr) | Spindown Lum. (erg s <sup>-1</sup> ) | Spindown Flux (erg s <sup>-1</sup> kpc <sup>-2</sup> ) | 2HWC           |
|------------|----------|----------------|-----------|--------------------------------------|--|----------------|
| J0633+1746 | 17.77    | 0.25           | 342       | 3.2e34                               | 4.1e34   | 2HWC J0631+169 |
| B0656+14   | 14.23    | 0.29           | 111       | 3.8e34                               | 3.6e34   | 2HWC J0700+143 |
| B1951+32   | 32.87    | 3.00           | 107       | 3.7e36                               | 3.3e34   | _              |
| J1740+1000 | 10.00    | 1.23           | 114       | 2.3e35                               | 1.2e34   | _              |
| J1913+1011 | 10.18    | 4.61           | 169       | 2.9e36                               | 1.1e34   | 2HWC J1912+099 |
| J1831-0952 | -9.86    | 3.68           | 128       | 1.1e36                               | 6.4e33   | 2HWC J1831-098 |
| J2032+4127 | 41.45    | 1.70           | 181       | 1.7e35                               | 4.7e33   | 2HWC J2031+415 |
| B1822-09   | -9.58    | 0.30           | 232       | 4.6e33                               | 4.1e33   | _              |
| B1830-08   | -8.45    | 4.50           | 147       | 5.8e35                               | 2.3e33   | _              |
| J1913+0904 | 9.07     | 3.00           | 147       | 1.6e35                               | 1.4e33   |                |
| B0540+23   | 23.48    | 1.56           | 253       | 4.1e34                               | 1.4e33   | _              |
|            |          | <u> </u>       | ·         | <u> </u>                             | <u> </u>   |                |

- ▶ 10 year HAWC observations should detect 37<sup>+17</sup><sub>-13</sub> TeV halos surrounding middle-aged pulsars.
- These numbers correspond to most of the TeV sources detectable by HAWC.

#### **HOW MANY OF THESE SOURCES ARE NEW?**

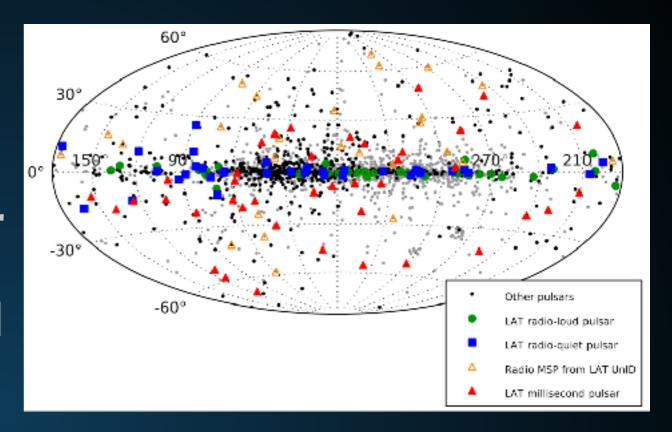


- How many of these sources have been discovered?
  - gamma-ray pulsars
  - X-Ray PWN
  - Current ACTs



#### **FERMI-LAT DETECTIONS**

- Fermi-LAT has detected 54 new pulsars
  - > 35 younger than 100 kyr
  - Only 5/35 in HAWC field of view



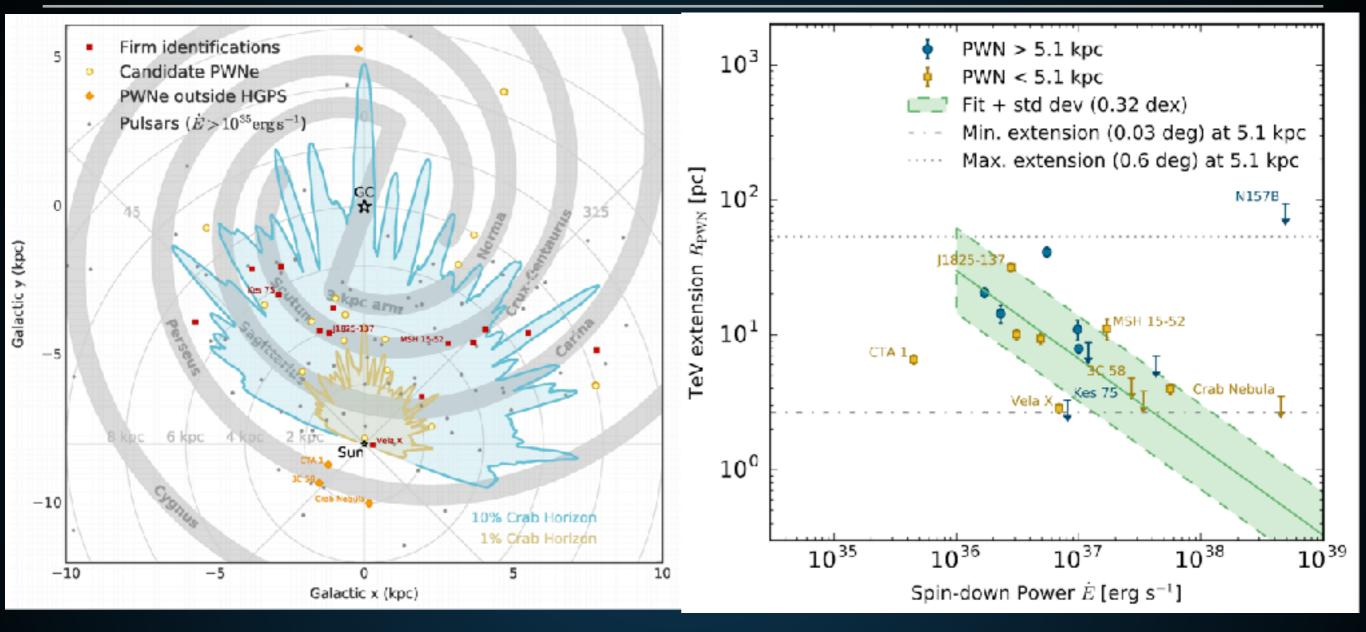
Fermi-LAT has detected only ~5 of these 37 systems.

#### X-RAY PWN DETECTIONS

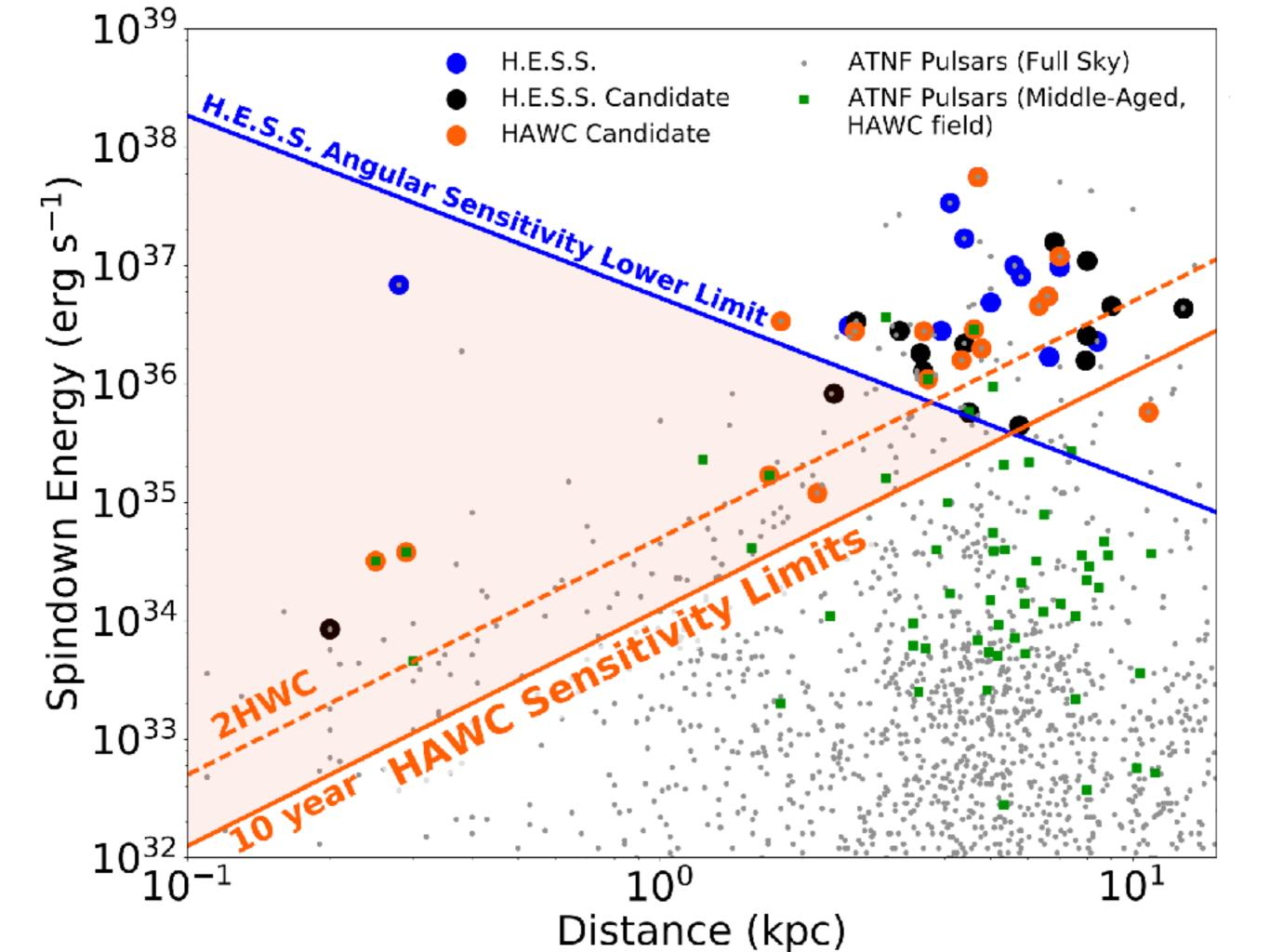
|              | PWNe With No Detected Pulsar |          |          |   |          |       |
|--------------|------------------------------|----------|----------|---|----------|-------|
| <u>Gname</u> | other name(s)                | <u>R</u> | <u>X</u> | Q | <u>G</u> |       |
| G0.13-0.11   |                              |          |          |   |          | notes |
| G0.9+0.1     |                              |          |          |   | N        | notes |
| G7.4-2.0     | GeV J1809-2327, Tazzie       |          |          |   | Υ        | notes |
| G16.7+0.1    |                              |          |          |   | N        | notes |
| G18.5-0.4    | GeV J1825-1310, Eel          |          |          |   | Y        | notes |
| G20.0-0.2    |                              |          |          |   | N        | notes |
| G24.7+0.6    |                              |          |          |   | N        | notes |
| G27.8+0.6    |                              |          |          |   | N        | notes |
| G39.2-0.3    | 3C 396                       |          |          |   | Y        | notes |
| G63.7+1.1    |                              |          |          |   | N        | notes |
| G74.9+1.2    | CTB 87                       |          |          |   | Y        | notes |
| G119.5+10.2  | CTA 1                        |          |          |   | Y        | notes |
| G189.1+3.0   | IC 443                       |          |          |   |          | notes |
| G279.8-35.8  | B0453-685                    |          |          |   | N        | notes |
| G291.0-0.1   | MSH 11-62                    |          |          |   | Y        | notes |
| G293.8+0.6   |                              |          |          |   | N        | notes |
| G313.3+0.1   | Rabbit                       |          |          |   | Y        | notes |
| G318.9+0.4   |                              |          |          |   | N        | notes |
| G322.5-0.1   |                              |          |          |   | N        | notes |
| G326.3-1.8   | MSH 15-56                    |          |          |   | N        | notes |
| G327.1-1.1   |                              |          |          |   | N        | notes |
| G328.4+0.2   | MSH 15-57                    |          |          |   | N        | notes |
| G358.6-17.2  | RX J1856.5-3754              | N        | N        |   | N        | notes |
| G359.89-0.08 |                              |          |          |   | Y        | notes |

X-Ray PWN have detected only ~6 of these 37 systems.

#### **HESS/VERITAS DETECTIONS**



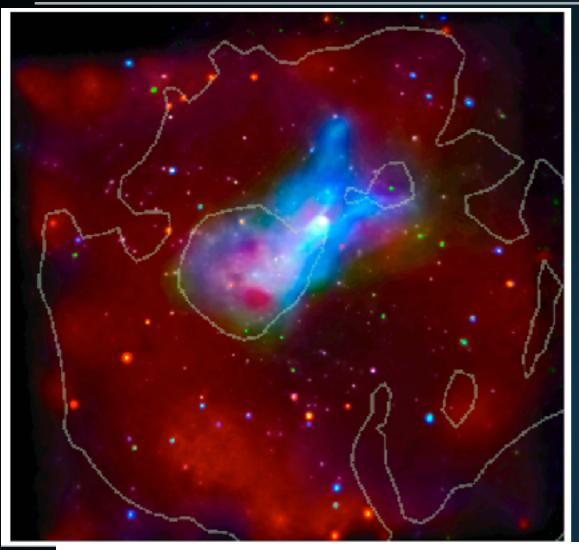
- Targeted ACTs are sensitive to the flux from TeV halos.
- ACTs are not sensitive to sources extended >0.5°.
- Large parameter space available only to HAWC.



Several Methods to confirm TeV halo detections:

X-Ray halos

X-Ray PWN



- Possible Detection! (G327-1.1)
- Young Pulsar (17.4 kyr)
- Two PWN
  - Diffuse PWN has significantly softer spectrum

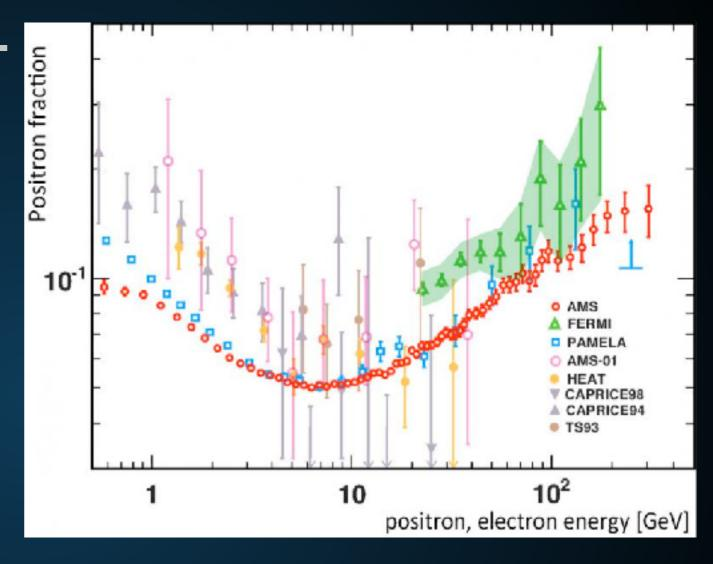
|     | Region         | Area<br>(arcsec <sup>2</sup> ) | Cts<br>(1000) | $\frac{N_{\rm H}}{(10^{22}~{\rm cm}^{-2})}$ | Photon<br>Index                                  | Amplitude $(10^{-4})$  | kT<br>(keV)            | $(10^{12}  \mathrm{s  cm^{-3}})$ | Norm.<br>(10 <sup>-3</sup> ) | F <sub>1</sub><br>(10 | $F_2$ | Red. $\chi^2$ |
|-----|----------------|--------------------------------|---------------|---|--|------------------------|------------------------|----------------------------------|------------------------------|-----------------------|-------|---------------|
| 1   | Compact Source | 84.657                         | 6.34          | $1.93^{+0.08}_{-0.08}$                      | $1.61^{+0.08}_{-0.07}$                           | $1.05^{+0.11}_{-0.10}$ |                        |                                  |                              | 0.45                  |       | 0.80          |
| 2   | Cometary PWN   | 971.22                         | 7.75          | 1.93  | $1.62^{+0.08}_{-0.07}$                           | $1.47^{+0.16}_{-0.14}$ | • • • •                |                                  |                              | 1.09                  | • • • | • • •         |
| 3   | Trail East     | 537.42                         | 2.13          | 1.93  | $1.84^{+0.12}_{-0.12}$                           | $0.44^{+0.07}_{-0.06}$ | • • • •                |                                  |                              | 0.27                  |       | • • •         |
| 4   | Trail West     | 766.56                         | 3.12          | 1.93  | 1.00_0.11  | 0.01-0.08              |                        |                                  |                              | 0.39                  |       |               |
| 5   | Trail 1        | 424.45                         | 1.98          | 1.93  | 1 72 - 0.12                                      | 0.00                   |                        |                                  |                              | 0.26                  |       |               |
| 6   | Trail 2        | 588.19                         | 2.13          | 1.93  | $1.75_{-0.12}^{+0.12}$<br>$1.95_{-0.11}^{+0.11}$ | $0.49^{+0.07}_{-0.06}$ |                        |                                  |                              | 0.28                  |       | • • •         |
| 7   | Trail 3        | 994.92                         | 2.99          | 1.93  | $2.09^{+0.10}_{-0.10}$                           | $0.78^{+0.09}_{-0.08}$ |                        |                                  |                              | 0.42                  |       | • • •         |
| 8   | Trail 4        | 839.48                         | 2.38          | 1.93  | $2.28^{+0.12}_{-0.12}$                           | $0.74^{+0.09}_{-0.09}$ |                        |                                  |                              | 0.37                  |       |               |
| 9   | Prong East     | 828.58                         | 1.66          | 1.93  | $1.72^{+0.14}_{-0.14}$                           | $0.30^{+0.06}_{-0.05}$ |                        |                                  |                              | 0.27                  |       | • • •         |
| 10  | Prong West     | 971.22                         | 2.06          | 1.93  | $1.85^{\pm0.14}$                                 | $0.44^{+0.08}$         |                        |                                  |                              | 1.09                  |       |               |
| 11  | Diffuse PWN*   | 20007                          | 27.7          | 1.93  | $2.11^{+0.04}_{-0.05}$                           | $6.91^{+0.37}$         | $0.23^{+0.14}_{-0.05}$ | $0.21^{+0.88}_{-0.16}$           | $6.0^{+16}_{-4.0}$           | 3.68                  | 17.7  | 0.82          |
| 12  | Relic PWN*     | 26787                          | 17.2          | 1.93  | $2.58^{+0.07}_{-0.10}$                           | $6.51^{+0.53}_{-0.71}$ | 0.23                   | 0.21                             | $6.9^{+18}_{-5.5}$           | 3.14                  | 20.3  |               |
| 4.0 | 1 77           | 04.45.0                        | 1.00          | 0.00+0.23                                   | a aa±0.20  | 4 co ± 0.52            |                        |                                  | 510                          | 0.04                  |       |               |

## Implication II:

## **The Positron Excess**

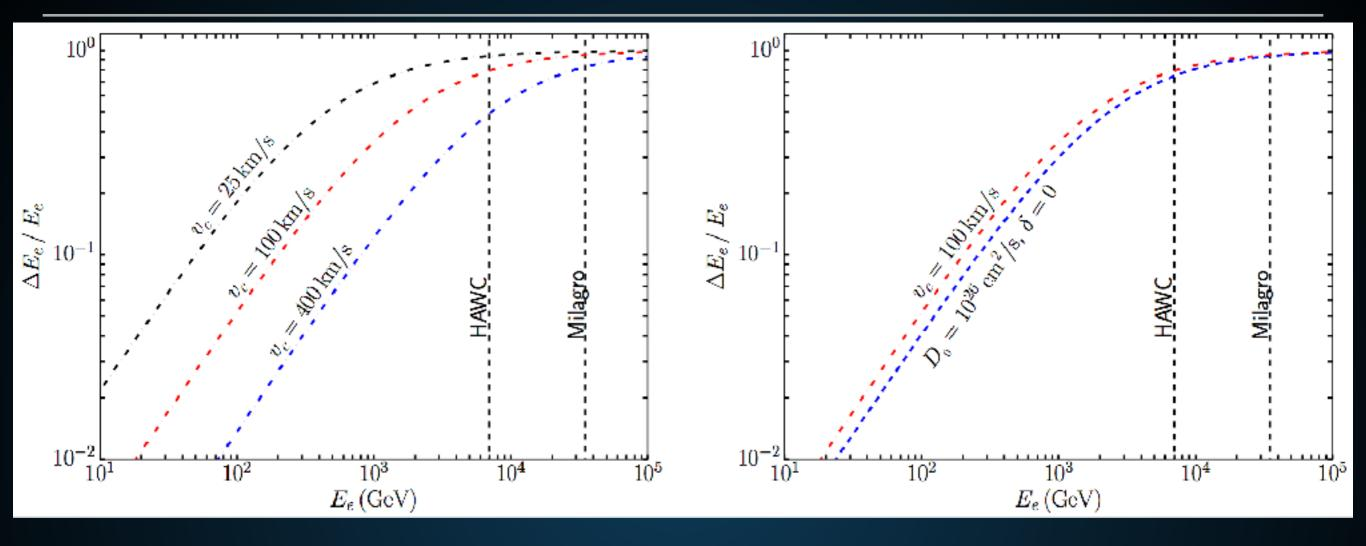
Rising fraction of cosmicray positrons at energies above 10 GeV

Standard Cosmic-Ray
Secondary Production
predicts the positron
fraction falls as ~E<sup>-0.4</sup>.



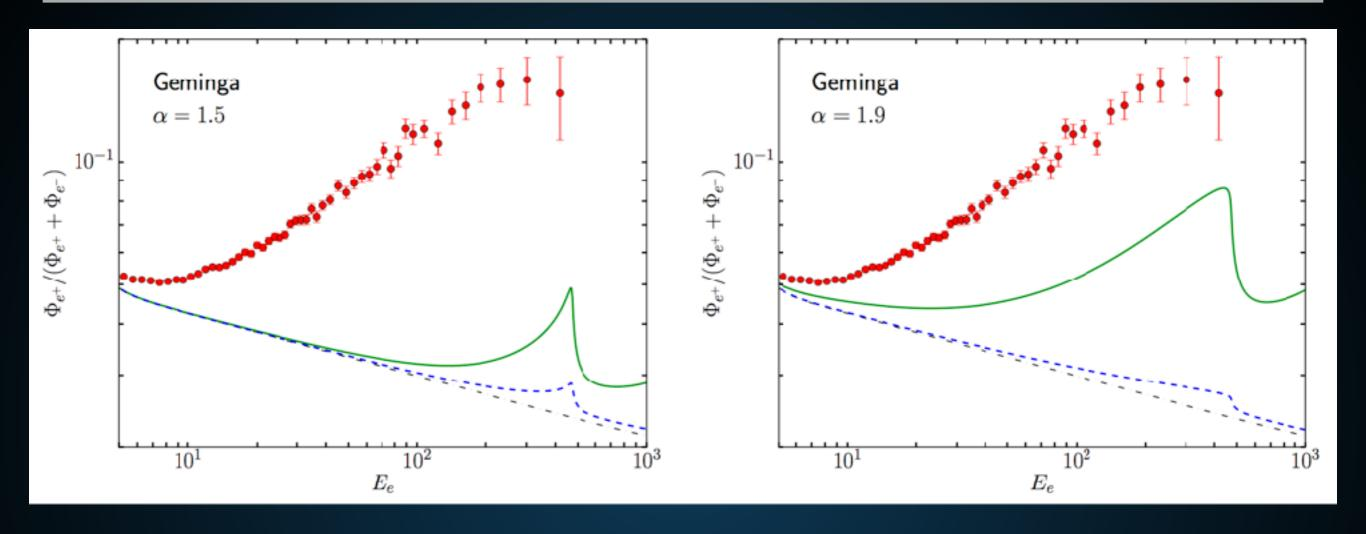
Indicates a new primary source of high energy e⁺e⁻ pairs.

#### **IMPLICATION I: THE POSITRON EXCESS**



- What do the low-energy e⁺e⁻ do?
  - Large flux (10% of spin-down power)
  - Hard Spectrum
  - Most escape

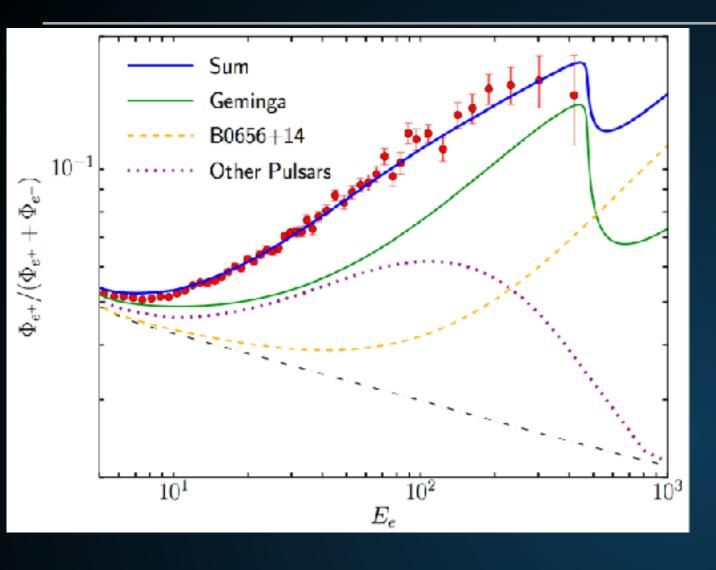
#### THE POSITRON FRACTION FROM TEV HALOS



 Geminga can individually produce nearly half of the positron excess.

Models not fit to the data - this contribution must exist.

#### THE POSITRON FRACTION FROM TEV HALOS



- Total Contribution from:
  - Geminga
  - Monogem
  - Average of other young pulsars

- \*Braking index slightly changed to fit model to data.
- Reasonable models can be exactly fit to the excess.

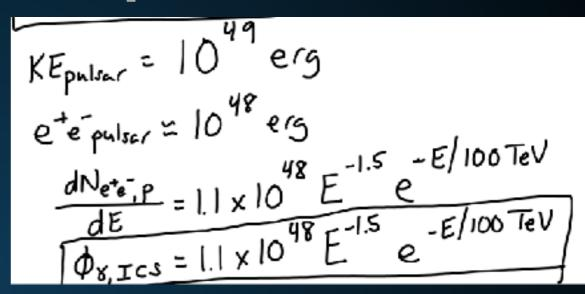
## Implication III:

Most TeV gamma-rays are leptonic

## **Hadronic Emission**

# $\frac{E_{P, SN} = 10^{50} \text{ erg}}{\frac{dN_{P,SN}}{dE} = 4 \times 10^{51} \frac{E^{-2} - E/1PeV}{e} \text{ GeV}^{-1}}$ $\frac{dN_{P,SN}}{dE} = 4 \times 10^{51} \frac{E^{-2.7} - E/1PeV}{e}$ $\phi_{Y,TT_0} \propto E^{-2.7} \rightarrow 4 \times 10^{51} E^{-2.7} e^{-E/1PeV}$

## **Leptonic Emission**

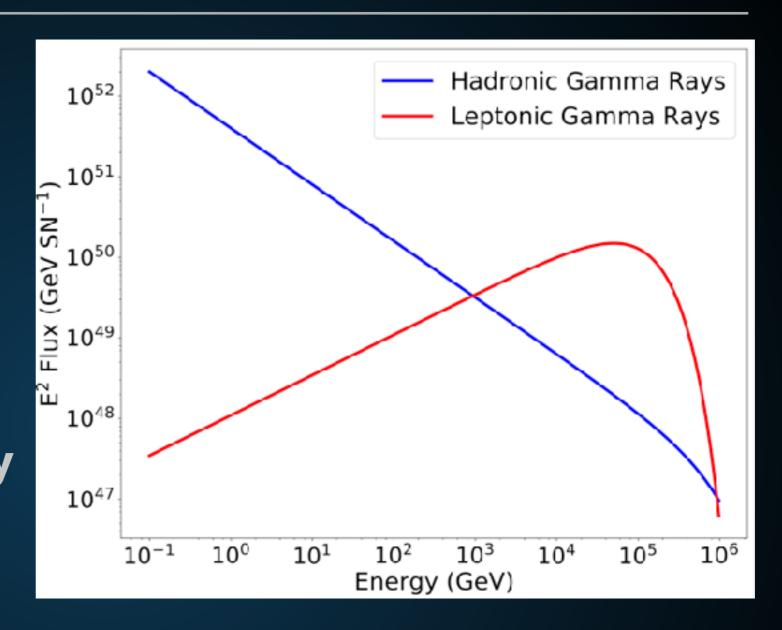


- Traditionally believe that hadronic cosmic-rays are dominant.
- Two effects at high energies:
  - Hard primary electron injection spectra
  - Milky Way is calorimetric to TeV leptons

#### **TOTAL HIGH-ENERGY EMISSION FROM SNR AND PULSAR**

At high energies,
 leptonic gamma-rays
 become dominant.

There are many TeV halos in the Milky Way

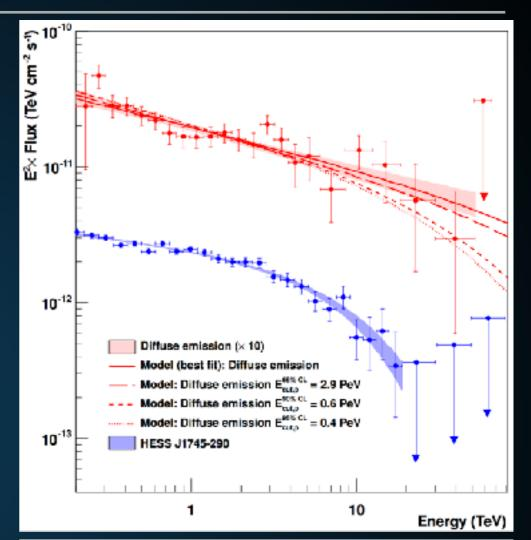


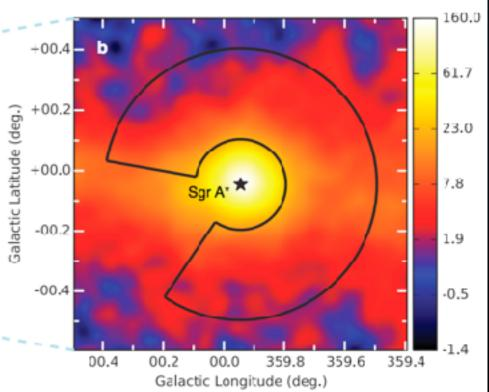
Dim TeV halos will be observed as a new diffuse gamma-ray emission component.

 HESS observations indicate diffuse ~50 TeV emission from the Galactic center

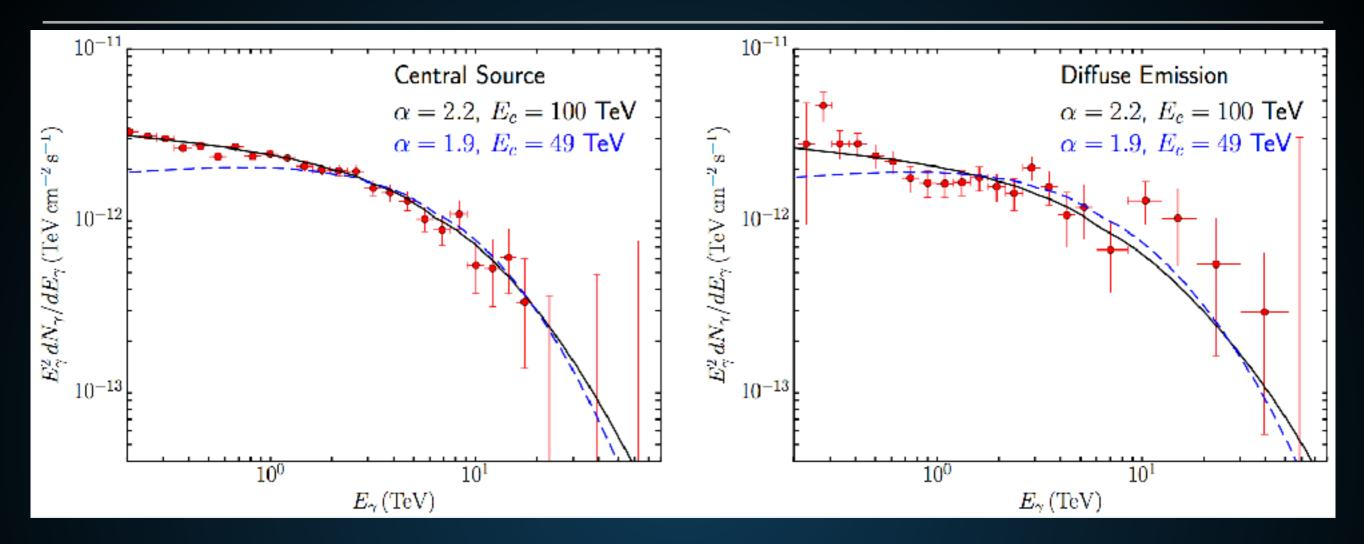
If this emission is hadronic, it indicates PeV particle acceleration in the GC

 Spherical symmetry hints at Galactic Center source.

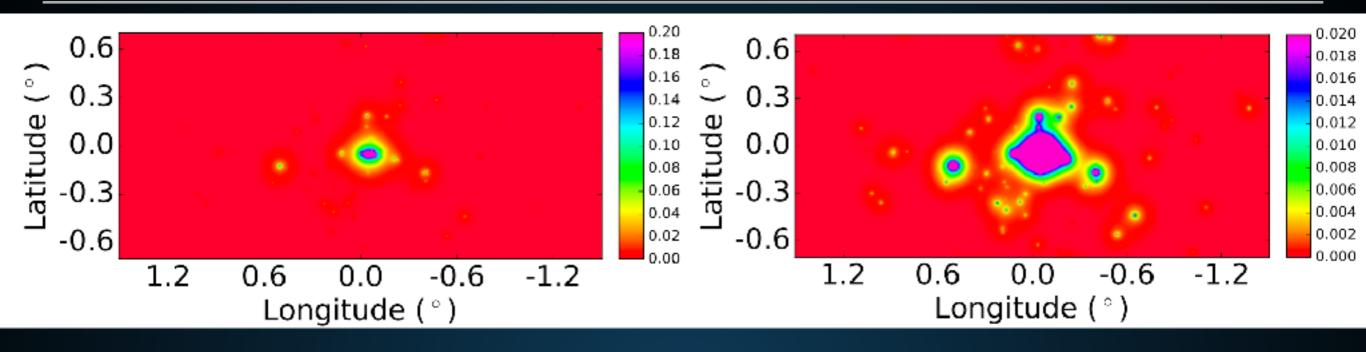




#### **TEV HALOS PRODUCE THE PEVATRON SPECTRUM**



- The TeV halo spectrum from Geminga naturally reproduces the HESS observations.
- Slightly softer spectra preferred.
  - Some evidence that Geminga spectrum is particularly hard.
  - Hadronic diffuse background contamination?

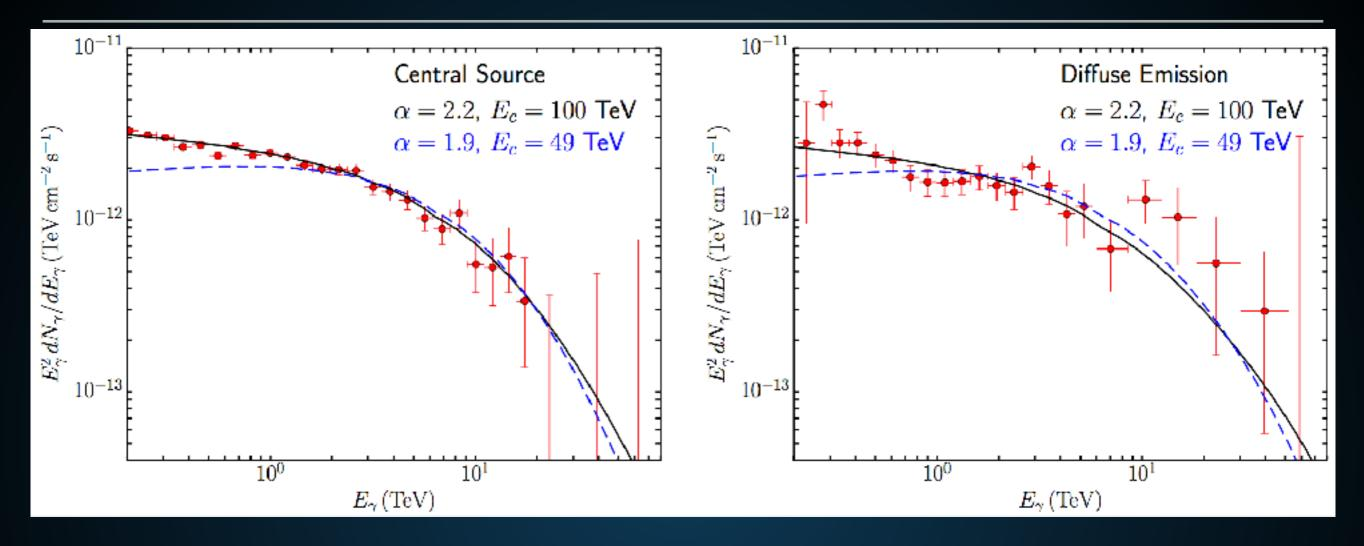


Significant star (pulsar) formation in the Galactic center

 Pulsars formed in the central parsec will be kicked into surrounding medium.

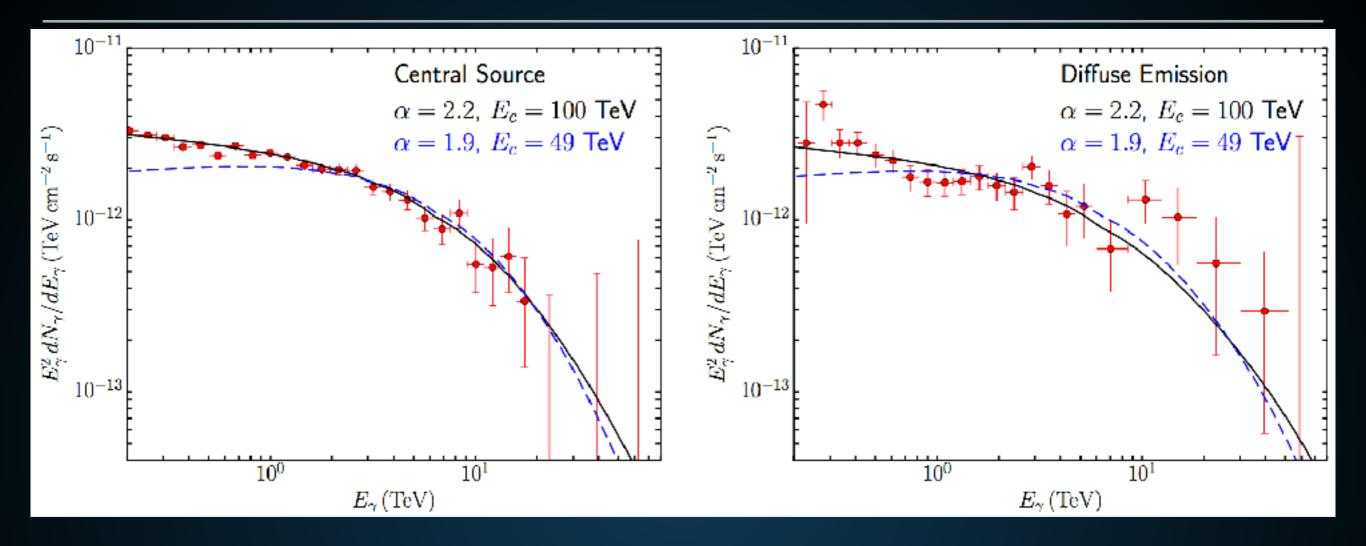
Source of diffuse gamma-rays in the Galactic center.

#### INTENSITY OF TEV HALO EMISSION IN GALACTIC CENTER



- Using standard values for the propagation of these sources:
  - TeV Halos survive 10 Myr (but become very dim)
  - Pulsar kicks ~ 400 km/s
  - Birth rate between 100-750 pulsars/Myr
- We reproduce the intensity and morphology of the HESS emission.

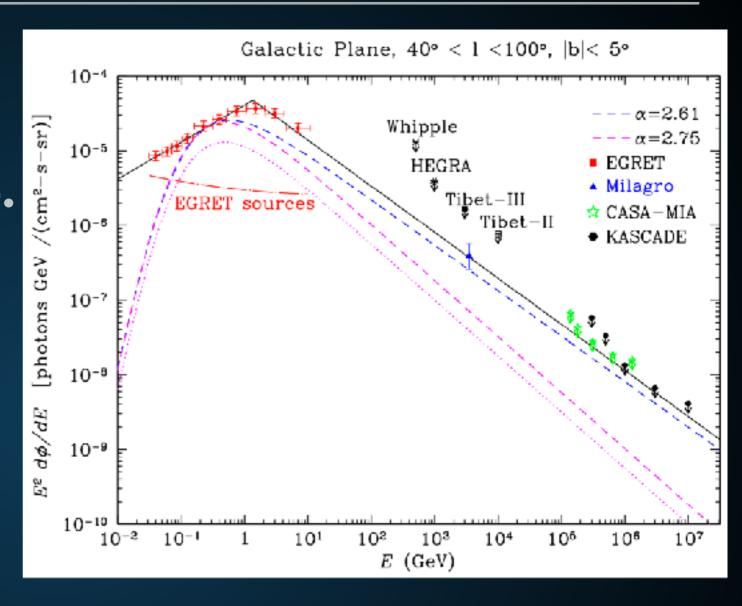
#### INTENSITY OF TEV HALO EMISSION IN GALACTIC CENTER



- Our model implies that TeV halos must form a substantial fraction of the HESS Pevatron emission.
- Implies 100-300 observable pulsars in the Galactic center, providing a handle on the missing pulsar problem (1310.7022, 1311.4846).

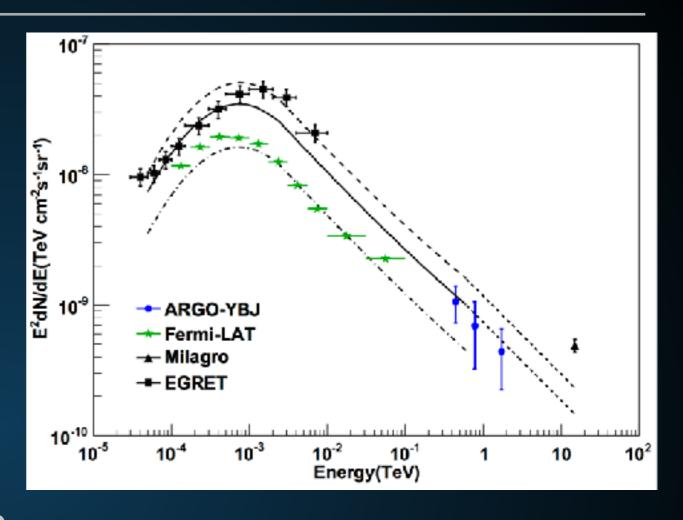
Milagro detects bright diffuse TeV emission along the Galactic plane.

Difficult to explain with pion decay, due to steeply falling local hadronic CR spectrum.



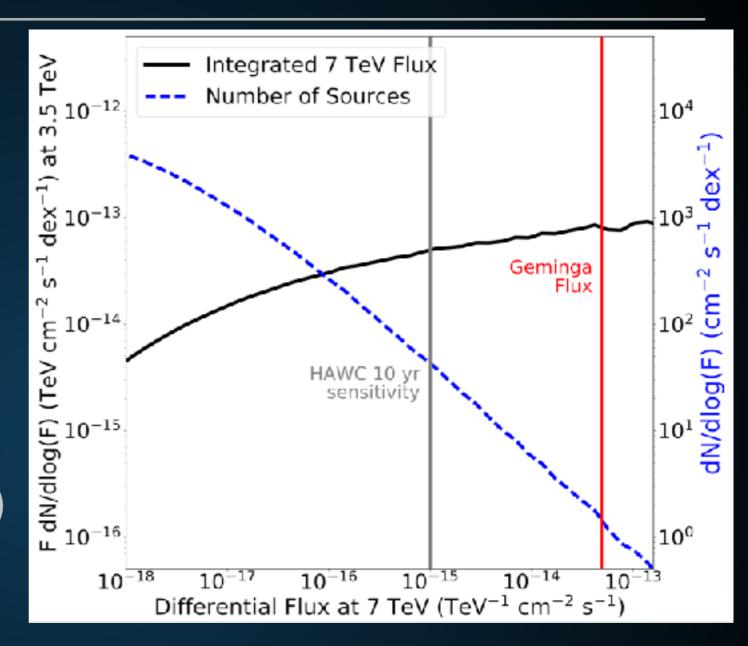
Can harden gamma-ray emission to some extent using radially dependent diffusion constants (1504.00227). Recent ARGO-YBJ observations are in tension with Milagro result.

Tension can be alleviated if the gamma-ray spectrum in the region is very hard.



TeV halos can produce this emission!

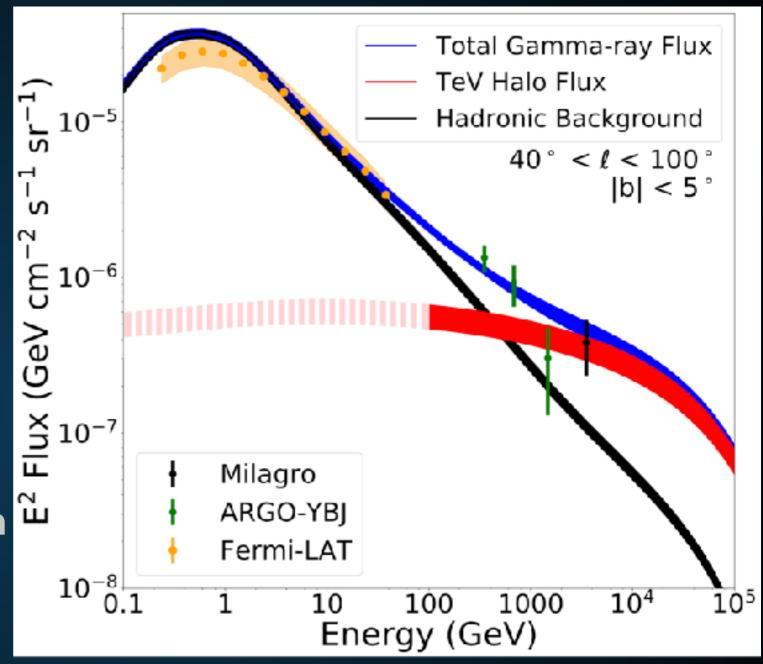
- Use a generic model for pulsar luminosities:
  - $B_0 = 10^{12.5} \, \text{G} \, (10^{0.3} \, \text{G})$
  - $P_0 = 0.3 s (0.15 s)$
- Spindown Timescale of ~10<sup>4</sup> yr (depends on B<sub>0</sub>)
- Galprop model for supernova distances



- Naturally expect O(1) source as bright as Geminga
- HAWC eventually observes O(50) sources.

 Use Geminga as a template to calculate TeV halo intensity.

- Use Geminga spectrum with complete (diffuse) cooling.
- Hadronic background from Galprop models tuned to Fermi-LAT emission.



TeV halos naturally explain the intensity and spectrum of the TeV excess.



## **TeVPA 2017**

tevpa2017.osu.edu

- August 7–11, Columbus, OH
- Registration and abstract submission are open
- Pre-meeting mini-workshops on Sunday, August 6

TeV observations open up a new window into understanding Milky Way pulsars.

- **Early indications:** 
  - Positron Excess is due to pulsar activity
  - TeV halos produce most of the TeV sources observed by ACTs and HAWC
  - TeV halos dominate the diffuse TeV emission in our galaxy.

- Additional implications:
  - Young pulsar braking index

Galactic cosmic-ray diffusion

Source of IceCube neutrinos

# Extra Slides

An X-Ray halo with an identical morphology as the TeV halo <u>must</u> exist.

$$U = \frac{1}{8\pi} B^{2} = \frac{(10\mu G)^{2}}{8\pi}$$

$$= 4 \times 10^{-12} \frac{ers}{cm^{3}}$$

$$= 4 \times 10^{-12} \frac{ers}{cm^{3}}$$

$$\int_{0}^{10} e^{r} U dV = 5 \times 10^{-9} e^{r} ds$$

$$= 5 \times 10^{-9} e^{r} ds$$

$$= 4 \times 10^{-12} \frac{ers}{cm^{3}}$$

$$= 5 \times 10^{-9} e^{r} ds$$

$$= 5 \times 10^{-9} e^{r} ds$$

$$= 5 \times 10^{-9} e^{r} ds$$

$$= 4 \times 10^{-12} \frac{ers}{cm^{3}}$$

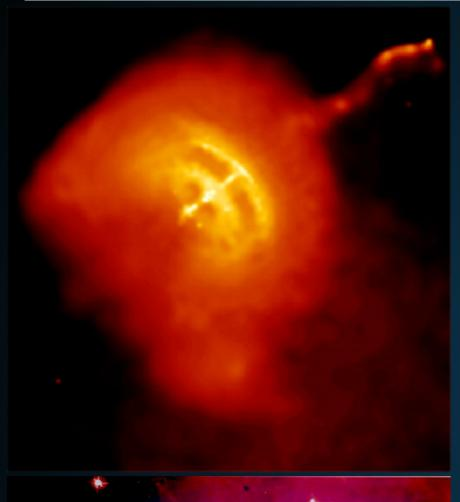
$$= 5 \times 10^{-9} e^{r} ds$$

$$= 6 \times 10^{-9} e^{r} ds$$

$$E_{\text{sync,critical}} = 22 \text{ eV} \left( \frac{B}{5 \,\mu G} \right) \left( \frac{E_e}{10 \,\text{TeV}} \right)^2$$

 However, the signal has a low surface brightness and peaks at a low energy.

### X-RAY PULSAR WIND NEBULAE



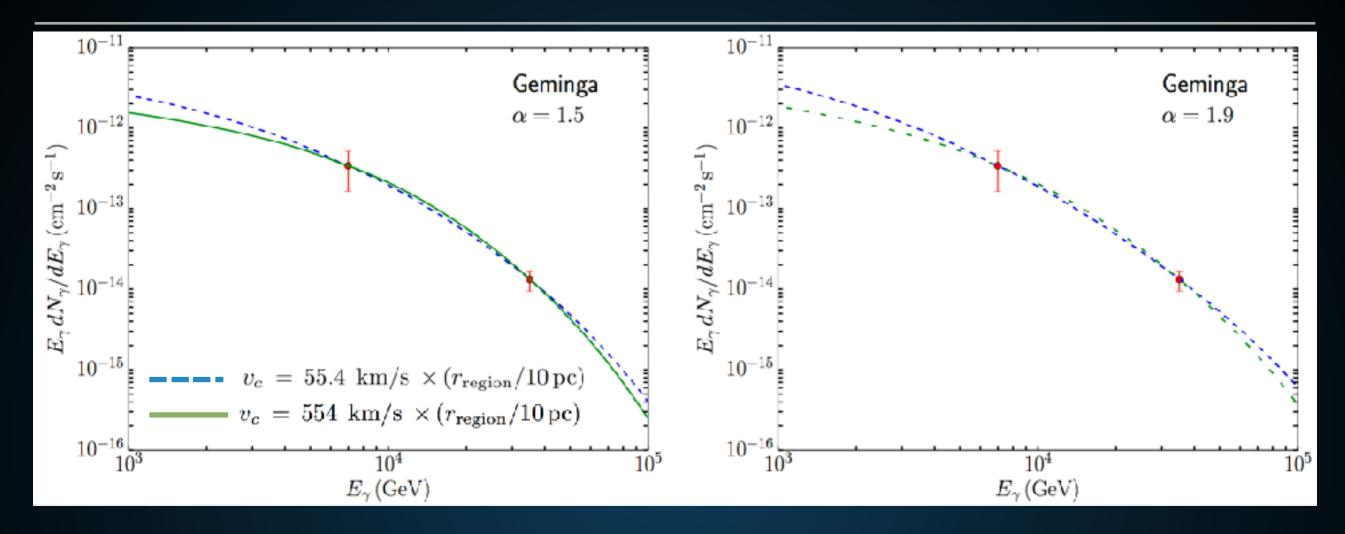
- Larger magnetic fields make compact PWN easier to observe
  - Synchrotron dominated
  - Higher energy peak





Significant observation times require careful HAWC analysis.

### **GEMINGA SPECTRUM INDICATIVE OF CONVECTION**



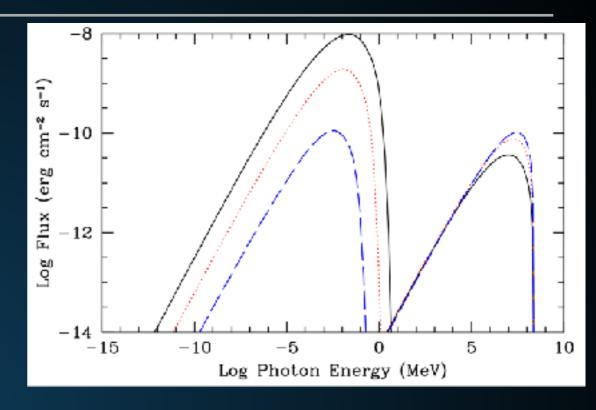
- Geminga spectrum is fit better with convective models.
- Energy-independent diffusion provides identical results
- Best-fit spectral-index (-2.23 +/- 0.08) prefers high convection


Cooling dominated by 20 μG magnetic field.

Energy loss time: ~40 years

Distance Traveled: ~6 pc for standard diffusion constant. Real diffusion must be slower.

The spectrum changes as a function of distance and time.

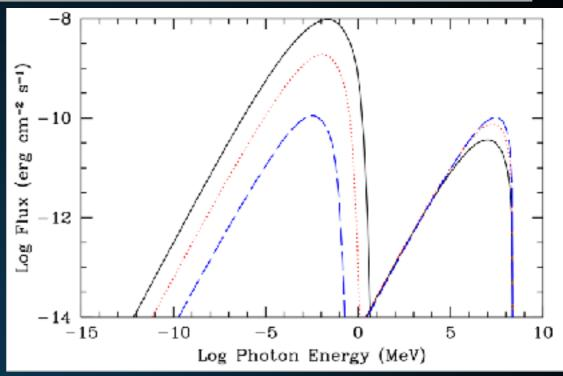


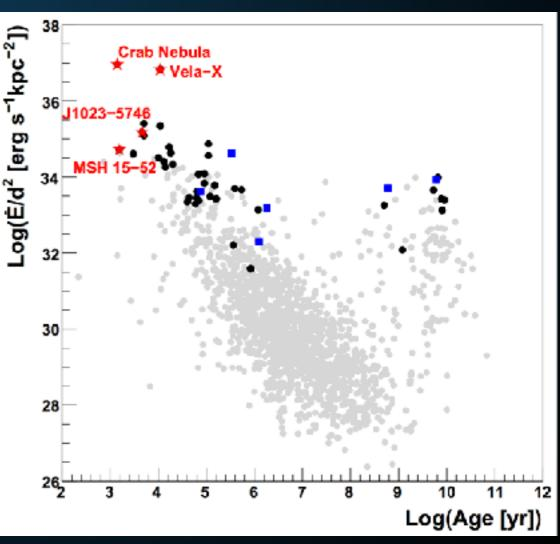


ICS should accompany synchrotron emission.

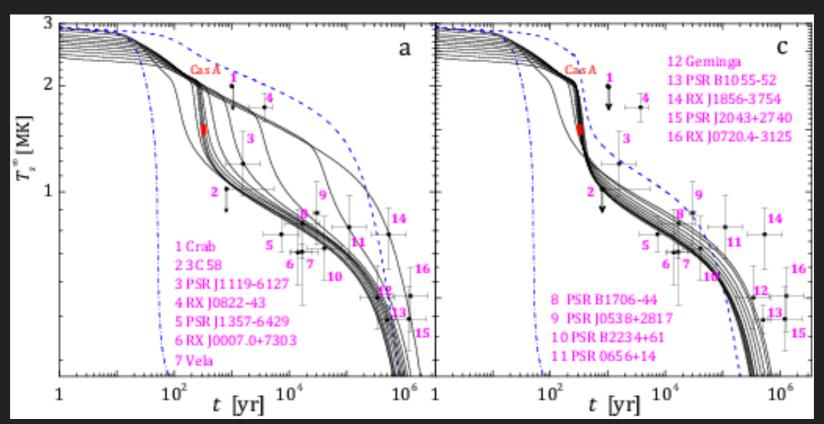
Synchrotron observations imply very hard GeV gammaray spectrum.

 Conclusively prove leptonic nature of emission.





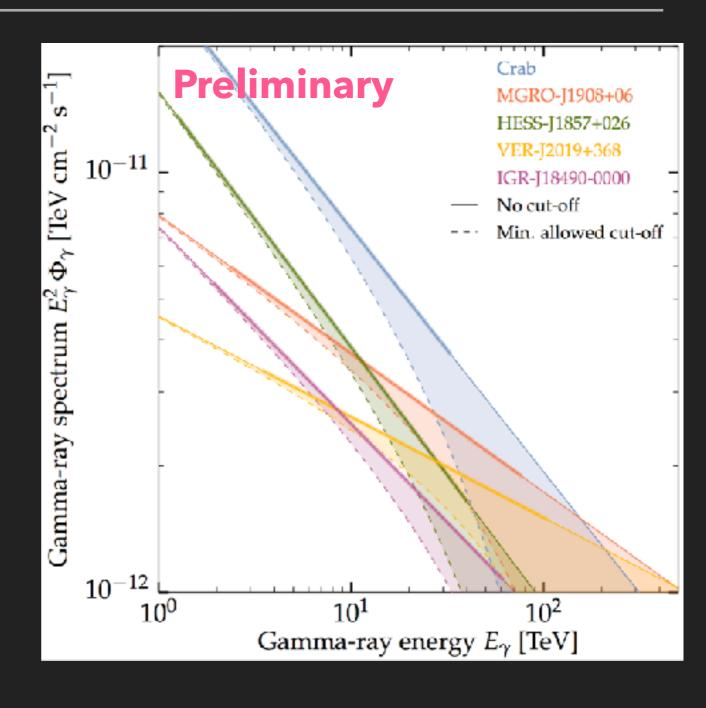
#### THERMAL PULSAR EMISSION



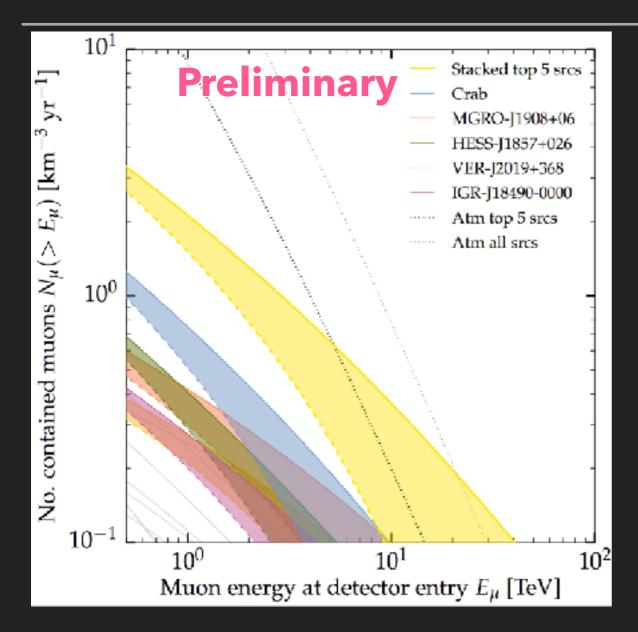
- Hot neutron stars can also be observed via their isotropic thermal emission.
- ▶ X-Ray observations can be sensitive to ~2 kpc for 10<sup>6</sup> K NS.
- Cooler NS extremely hard to see.
- Could potentially detect a system which has recently ceased producing TeV particles.

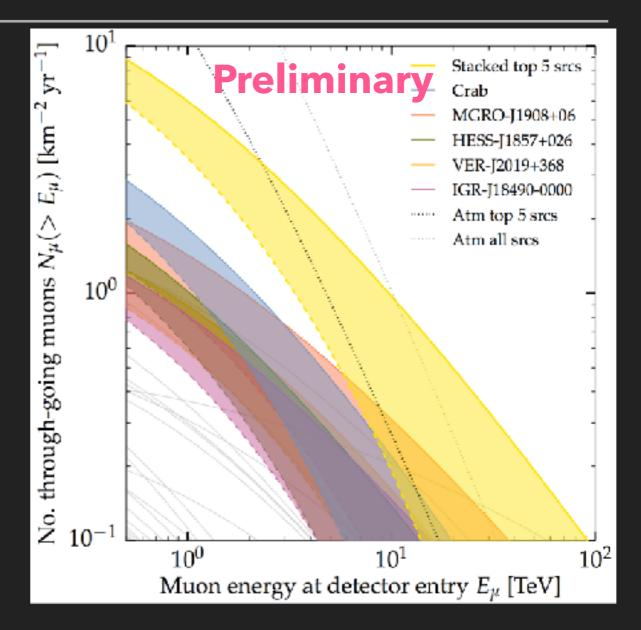
 HAWC sources are potential IceCube neutrino sources.

Spectral measurements of HAWC sources are imperative to calculating the expected neutrino flux.



Here we produce an analysis taking into account a 20% uncertainty in total flux, as well as spectral uncertainty due to an exponential cutoff.





- If these sources are hadronic, their stacked neutrino flux is detectable in current IceCube data.
- Alternatively, can place a strong constraint on the hadronic fraction of the brightest HAWC sources.